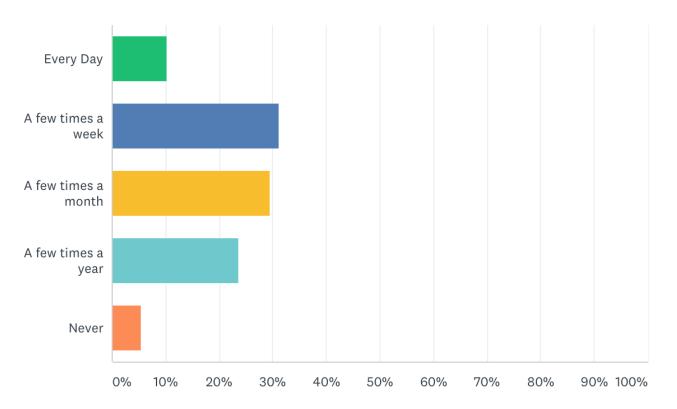
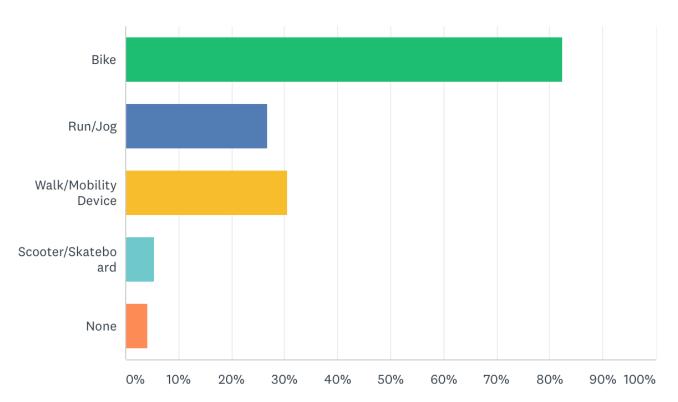
Attachment 1 – City Initiated Survey Results



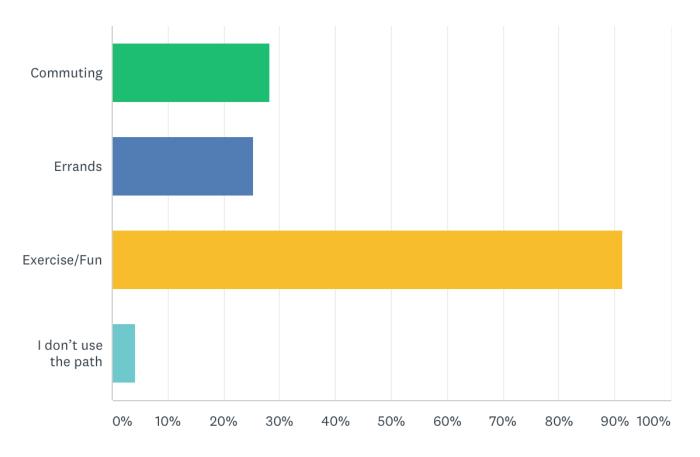
1- How often do you use the Ballona Creek path currently?

| ANSWER CHOICES | RESPONSES | • |
|--|-----------|-----|
| ✓ Every Day | 10.21% | 39 |
| A few times a week | 31.15% | 119 |
| ✓ A few times a month | 29.58% | 113 |
| ✓ A few times a year | 23.56% | 90 |
| ✓ Never | 5.50% | 21 |
| TOTAL | | 382 |



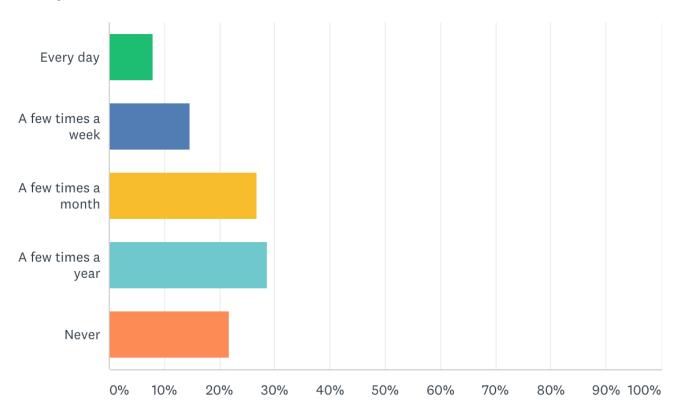
2- Select each way you use the Ballona Creek path currently:

| ANSWER CHOICES | RESPONSES | • |
|--|-----------|-----|
| ▼ Bike | 82.46% | 315 |
| ✓ Run/Jog | 26.70% | 102 |
| Walk/Mobility Device | 30.63% | 117 |
| Scooter/Skateboard | 5.50% | 21 |
| ✓ None | 4.19% | 16 |
| Total Respondents: 382 | | |



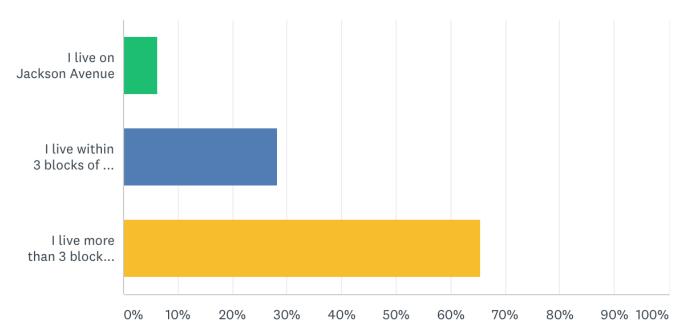
3- Select each reason you use the Ballona Creek path currently:

| ANSWER CHOICES | • | RESPONSES | • |
|--|---|-----------|-----|
| Commuting | | 28.27% | 108 |
| ✓ Errands | | 25.39% | 97 |
| ▼ Exercise/Fun | | 91.36% | 349 |
| I don't use the path | | 4.19% | 16 |
| Total Respondents: 382 | | | |



4- How often do you think you would use the Jackson Avenue Gate if it was opened?

| ANSWER CHOICES | ▼ RESPONSES | • |
|-------------------------------|-------------|-----|
| Every day | 7.89% | 30 |
| ✓ A few times a week | 14.74% | 56 |
| ✓ A few times a month | 26.84% | 102 |
| ✓ A few times a year | 28.68% | 109 |
| ✓ Never | 21.84% | 83 |
| TOTAL | | 380 |



5- Which best describes your relationship to Jackson Avenue Gate?

| ANSWER CHOICES | RESPONSES | • |
|---|-----------|-----|
| ✓ I live on Jackson Avenue | 6.23% | 24 |
| I live within 3 blocks of the gate | 28.31% | 109 |
| I live more than 3 blocks from the gate | 65.45% | 252 |
| TOTAL | | 385 |

Summary of Survey Comments

The table below summarizes the number of respondents in favor of opening the Jackson's Avenue gate, against the gate opening, or neutral.

| In Favor | Against | Neutral |
|-----------------------------|--------------------------------|---------|
| Convenient/safer access: 76 | Environmental threats: 13 | 20 |
| Reduce crime: 6 | Traffic/traffic safety: 27 | |
| Conditional requests: 10 | Increase crime/disturbance: 28 | |
| Community enrichment: 19 | | |

Description of Stated Reasons under "In Favor":

- Convenient/safer access: To facilitate students' commute to/from school, community's access to the Jackson Market and other businesses, speed emergency response, and help avoid busier and less safe streets such as Overland Avenue and Duquesne Avenue
- Reduce crime: More people with access will lessen the potential for crime (safety in numbers)
- Conditional requests: To improve pedestrian and bicycle access, but the gate has to be closed at night and early morning
- Community enrichment: Opening the gate will encourage healthy lifestyle, access to nature, and promote community interactions

Description of Stated Reasons under "Against":

- Environmental threats: Facilitate coyotes access and disposal of trash
- Traffic/traffic safety: Will cause congestion and increase potential of cyclists getting hit
- Increase crime/disturbances: The community will be negatively impacted by the increase in drugs, homeless access, crime, and noise

Description of Stated Reasons under "Neutral":

- Unaffected or don't care

Summary Count of Responses:

| Response | # of Responses | Percentage of Responses |
|----------|-------------------|----------------------------|
| In favor | 111 | 56% |
| Against | 68 | 34% |
| Neutral | 20 | 10% |
| Total | 199 | 100% |