

# KOSMONT-ROSE INSTITUTE 2022 COST OF DOING BUSINESS SURVEY

**December 2022** 

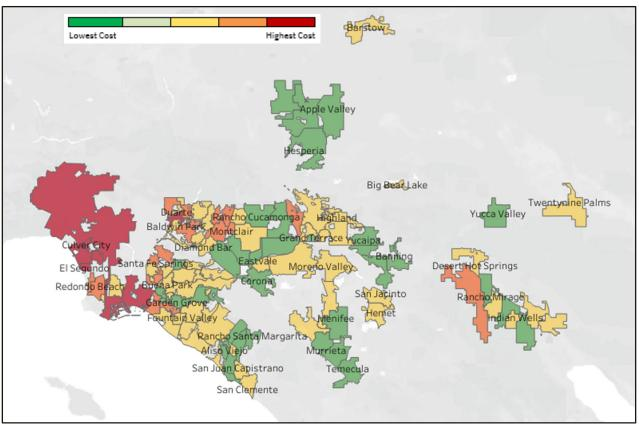


The Rose Institute of State and Local Government is pleased to present the 2022 Kosmont-Rose Institute Cost of Doing Business Survey. The Rose Institute began working with the Kosmont Companies 20 years ago to produce a cost of doing business survey. For many years, the Survey gathered data from more than 400 cities across the country to assign cost ratings. We revised the project in 2012 to focus on cities in the western United States, while maintaining the cost rating methodology.

We now present a new version of the Survey that analyzes seven variables for 158 cities in the western United States, including a selection of 118 California cities (mostly in the Los Angeles metropolitan area and inland Southern California). Analyzing sales tax, utility tax, business license fees, average office rent, FBI Crime Index, median home value, and minimum wage, the Survey ranks the cities from most costly to least for each variable and also offers a composite ranking. The revised survey provides enhanced visualization of the cost data, allowing for clearer comparisons between jurisdictions and regions. More specifically, we have presented the data in color-block tables coded to reflect which of five tiers each city falls into for each variable and for the composite rank. The raw data is also available on our website, <a href="http://roseinstitute.org/costofdoingbusiness">http://roseinstitute.org/costofdoingbusiness</a>.

In addition, we have coded this data onto maps, as seen above. The maps allow users to toggle between variables to display the data visually. The map above shows composite rank coding for the Southern California cities in our study. The color-block tables, maps, and raw data are all available at <a href="http://roseinstitute.org/costofdoingbusiness">http://roseinstitute.org/costofdoingbusiness</a>.

#### Southern California Cities by Composite Rank



Visualization: Pieter van Wingerden CMC'24

#### Introduction

California has been a net exporter of businesses for at least three decades. A Rose Institute analysis of data from the National Establishment Time Series (NETS), a widely used private sector source of U.S. business data, shows that 5,581 businesses moved to California and 9,767 left from 1990 to 1999. Similarly, from 2000 to 2009, 16,672 businesses moved here and 24,016 left. From 2010 to 2019, 23,057 businesses moved to California and 31,490 left. From 1990 to 2019, 44% more businesses left California than moved here.

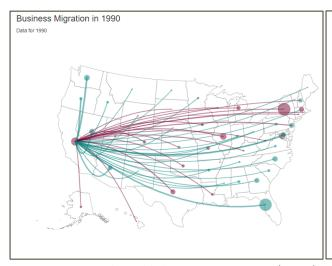
Table 1: Business Migration in and out of California

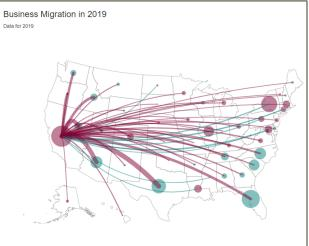
	1990s	2000s	2010s	Totals
In	5,581	16,672	23,057	45,310
Out	9,767	24,016	31,490	65,273
Net	(4,186)	(7,344)	(8,433)	(19,963)

Source: National Establishment Time Series (NETS) Database, 1990-2019

While the net out-migration of businesses has remained constant over 30 years, there have been some changes in the overall pattern. Data for 1990 shows that 852 businesses moved into California and 1,153 moved out. In 2019, the net out migration was much worse, with 2,083 businesses moving into California and 4,018 leaving. The proportion of net business loss to in-migration was 35% in 1990 and rose to 93% in 2019. This means that almost twice as many businesses left California in 2019 compared to the number that moved here.

## Business Migration to and from California





Source: National Establishment Time Series (NETS) Database, 1990, 2019 Nolan Windham CMC'25 Visualization:

#### Where are these businesses going?

With the notable exception of New York City, businesses primarily leave California for cities in the west. Las Vegas is the most popular destination with almost double the number of moves compared to the second city (New York). Among the top 20 destinations, New York, Chicago, and Atlanta are the only cities not in the

west. Cities in Nevada, Arizona, Texas, and Oregon are the destination for 64% businesses moving out of California. See Appendix 1 for the list of top 50 destination cities.

Table 2: 1990 - 2019 Top 20 Destination Cities for Businesses Leaving California

14510 2. 1770	ZOTO TOP ZO DOGUNACION OR					
Destination City	State	Number of Moves				
Las Vegas	NV	2832				
New York	NY	1455				
Reno	NV	1088				
Phoenix	AZ	883				
Portland	OR	868				
Austin	TX	816				
Henderson	NV	771				
Houston	TX	721				
Scottsdale	AZ	666				
Seattle	WA	607				

Destination City	State	Number of Moves
Dallas	TX	534
Tucson	AZ	530
Chicago	IL	472
Denver	CO	449
San Antonio	TX	431
Bend	OR	427
Carson City	NV	379
Atlanta	GA	362
Lake Havasu City	AZ	355
Colorado Springs	CO	339

Source: National Establishment Time Series (NETS) Database, 1990-2019

### Why are businesses leaving California?

The Hoover Institution recently published a study titled "Why Company Headquarters Are Leaving California in Unprecedented Numbers." The study found that these exits reflect a business environment in California "that ranks near the bottom of all U.S. states in many dimensions, including taxes, regulations, litigation costs, labor costs, energy and utility costs, and employee cost of living." The Hoover study cites a 2021 survey by Chief Executive Magazine on the three criteria CEOs value most in site selection: tax policy (37% rank it first), regulatory climate (35%), and talent availability (25%). Texas topped the Chief Executive ranking of best state for business and California came in dead last. The Hoover study also cites a 2022 State Business Tax Climate Index produced by the Tax Foundation. California came in at number 48, only New York and New Jersey were worse.

Doing business in California is expensive. We analyzed data for 158 cities in the western United States, looking at seven variables: sales tax, utility tax, business license fees, average office rent, FBI crime index, median home value, and minimum wage. For each variable, we ordered the cities from highest cost to lowest, and grouped them into five tiers, dividing them roughly into quintiles or following natural breaks in the data. We also computed a composite rank based on the average tier rank across the seven variables. We found that cities in California ranked among the highest cost; 18 of the 21 highest cost cities are in California. Indeed, among the 50 highest cost cities, California claims 43 spots. See Appendix 2 for the composite rank of all 158 cities.

California's costliness for businesses is difficult to overstate. While many cities will assert competitiveness or business friendliness, some even receiving local awards of recognition, the bottom-line cost levels of many California cities stand out as measurably higher than cities in other states. Culver City in Los Angeles County ties Seattle as the Survey's costliest city. San Francisco, Irwindale, San Jose, Los Angeles, and Inglewood, El Segundo, Long Beach, and Covina fill the third through tenth spots on the list. Nine of the ten costliest cities in the Survey are in California.

Table 3: Composite Ranking of Most Costly Cities

City	State	Sales Tax	Utility Tax	Bus Licens e Fee	Avg Office Rent	FBI Crime Index	Median Home Value	Minimu m Wage	Ave.
Culver City	CA	5	5	5	5	5	5	4	4.86
Seattle	WA	5	4	5	5	5	5	5	4.86
San Francisco	CA	3	5	5	5	5	5	5	4.71
Irwindale	CA	5	5	4		5		4	4.60
San Jose	CA	4	4	5	5	4	5	5	4.57
Los Angeles	CA	4	5	5	5	4	4	5	4.57
Inglewood	CA	5	5	5	5	3	4	4	4.43
El Segundo	CA	4	2	5	5	5	5	4	4.29
Long Beach	CA	5	4	5	4	4	4	4	4.29
Covina	CA	5	4	4		4	4	4	4.17
Bellevue	WA	5	4	3	5	4	5	3	4.14
Torrance	CA	4	4	5	5	2	5	4	4.14
Palm Springs	CA	4	4	4		5	3	4	4.00
Portland	OR	4	4	5	4	5	3	3	4.00
Cerritos	CA	4	1	5	4	4	5	4	3.86
Pomona	CA	5	5	3	3	4	3	4	3.86
Santa Fe Springs	CA	5	4	4	2	5	3	4	3.86
Redondo Beach	CA	4	3	4		3	5	4	3.83
Los Alamitos	CA	4	4	5	3	1	5	4	3.71
Monrovia	CA	5	1	4	4	3	5	4	3.71

On the other end of the spectrum, only four California cities rank among the 19 lowest cost cities. They are Lake Forest, Adelanto, Yucaipa, and Laguna Woods. Notably, all of those cities are in Orange County or San Bernardino County. Laguna Woods is the only California city to make it into the list of the 10 lowest cost cities. Comprised of only 16,000 residents, mostly living in retirement communities such as Leisure World, Laguna Woods does not rely on significant other business activity.

Albuquerque, New Mexico is the least costly city in our study, followed by Boise, Idaho, and Lake Havasu City, Arizona, and Fort Worth, Texas. Three Texas cities – Fort Worth, Irving, and San Antonio – are all in the ten least expensive cities. It is worth noting that all three are large cities and commercial hubs. Dallas and Houston also make it into the list of 50 least costly cities.

Table 4: Composite Ranking of Least Costly Cities

City	State	Sales Tax	Utility Tax	Bus License Fee	Avg Office Rent	FBI Crime Index	Median Home Value	Minimum Wage	Average
Beaverton	OR	1	1	4	1	2	3	3	2.14
Lake Forest	CA	2	1	1	2	1	4	4	2.14
Minneapolis	MN	1	1	1	3	5	1	3	2.14
Adelanto	CA	2	1	2		2	1	4	2.00
Gardnerville	NV	1	1	4			2	2	2.00
Gilbert	AZ	3	2	1	2	1	2	3	2.00
Grants Pass	OR	1	1	2		4	1	3	2.00
Henderson	NV	1	1	4	2	2	2	2	2.00
Mesa	AZ	3	2	1	1	3	1	3	2.00
San Antonio	TX	3	1	1	2	5	1	1	2.00
Santa Fe	NM	3	1	1	2		2	3	2.00
Yucaipa	CA	2	1	2		1	2	4	2.00
Carson City	NV	1	1	4	1		2	2	1.83
Laguna Woods	CA	2	1	1		1	2	4	1.83
Irving	TX	3	1	1	2	3	1	1	1.71
Fort Worth	TX	3	1	1	1	4	1	1	1.71
Lake Havasu City	AZ	1	1	2		1	1	3	1.50
Boise	ID	1	1	1	1	2	2	1	1.29
Albuquerque	NM	1		1	1		1	2	1.20

In general, California's business climate is not as affordable as the business climates of several other western states. However, certain cities in California, particularly those in Orange and San Bernardino Counties, manage to keep business costs somewhat lower.

#### Methodology

This study includes 158 cities, chosen by moving outward from the Rose Institute's location in eastern Los Angeles County/Inland Empire region. We include all incorporated cities in San Bernardino, Riverside, and Orange Counties, as well as all Los Angeles County cities located east of the 605 freeway or located in the region known as the South Bay, which is currently a hub for new businesses. The report includes a small sample of comparison cities in Northern California as well as out-of-state cities drawn from the list of top 50 destinations for California businesses, but limited to those located west of the Mississippi River. The states represented are Arizona, California, Colorado, Hawaii, Idaho, Minnesota, New Mexico, Nevada, Oregon, Texas, Utah, and Washington.

We utilized seven variables for this analysis: sales tax, utility tax, business license fees, average office rent, FBI crime index, median home value, and minimum wage.

- 1. Sales Tax. These data were publicly available for all 158 cities, generally on the city's website.
- 2. Utility Tax. These data were available for almost every city, though generally hidden deeper on the city's website than Sales Tax. We include Utility User Taxes applicable to jurisdictions exactly

- coterminous with a subject city; special taxation districts with different borders could not be included. Utility User Taxes generally apply across utilities such as electric, gas, and telecommunications.
- 3. Business License Fee. We calculated Business License Fee as the fees that would be generally applicable to businesses attempting to set up in a given city, including administrative fees and estimated gross receipts tax (if applicable) for a business with \$500,000 in gross receipts and 10 employees. We did not include fire marshal fees, occupancy certificates, other location-specific fees, or gross receipts tax not due at the time of application.
- 4. Average Office Rent. These data were available for some, but not all, of the cities we studied. We collected the data from commercialcafe.com as of May 2022.
- 5. FBI Crime Index. We used the FBI's 2019 Uniform Crime Report data and calculated the Crime Index as equal to the total number of criminal incidents in a city (including both property crime and violent crime) divided by the city's population.
- 6. Median Home Value. We used data from the Census Bureau's 2019 American Community Survey, median value of owner-occupied housing units, 5-year estimates.
- 7. Minimum Wage. Minimum wage is typically established by state law, but some cities have raised the minimum wage above that amount. As with Sales Tax, this information was generally available on a city's website. California's state minimum wage will increase to \$15.50 per hour on January 1, 2023.

Finally, for each variable, we ordered the cities from highest cost to lowest, and grouped them into five tiers, dividing them roughly into quintiles or following natural breaks in the data. We also computed a composite rank based on the average tier rank across the seven variables. See Appendix 2 for the composite rank. See Appendices 3-8 for city ranking by variable.

Appendix 1: Top 50 Destination Cities for Businesses Leaving California

Appendix 2: Composite Rank Appendix 3: Sales Tax Rank

Appendix 4: Utility Tax Rank

Appendix 5: Business License Fee Rank

Appendix 6: Average Office Rent Rank

Appendix 7: FBI Crime Index Rank

Appendix 8: Median Home Value Rank

Appendix 9: Minimum Wage Rank

#### **Contributors:**

Nikhil Agarwal, CMC '24 George Ashford, CMC '25 Liann Bielicki, CMC '24 Helen Bovington, CMC '24

Andrew E. Busch, Rose Institute

Audrey Donahue, CMC '25 Grace Hong, CMC '24 Katherine Jackson, CMC '25

**Larry Kosmont, Kosmont Companies** 

Ryan Lenney, CMC '25 Desmond Mantle, CMC '23 Kenneth P. Miller, Rose Institute Marionette Moore, Rose Institute Catherine Murphy, CMC '24

Bipasa Nadon, Rose Institute

Anna Short, Pomona '24 Cameron Stevens, CMC '23 Charles Warren, Duke '25 Nolan Windham, CMC '25

Robert Valenti, Kosmont Companies

Pieter van Wingerden, CMC '24

## **APPENDIX I. Top 50 Destination Cities for Businesses Leaving California**

Destination City	Destination State	Number of Moves	Percentage of Moves from CA
LAS VEGAS	NV	2832	4.34%
NEW YORK	NY	1455	2.23%
RENO	NV	1088	1.67%
PHOENIX	AZ	883	1.35%
PORTLAND	OR	868	1.33%
AUSTIN	TX	816	1.25%
HENDERSON	NV	771	1.18%
HOUSTON	TX	721	1.10%
SCOTTSDALE	AZ	666	1.02%
SEATTLE	WA	607	0.93%
DALLAS	TX	534	0.82%
TUCSON	AZ	530	0.81%
CHICAGO	IL	472	0.72%
DENVER	СО	449	0.69%
SAN ANTONIO	TX	431	0.66%
BEND	OR	427	0.65%
CARSON CITY	NV	379	0.58%
ATLANTA	GA	362	0.55%
LAKE HAVASU CITY	AZ	355	0.54%
COLORADO SPRINGS	СО	339	0.52%
BOISE	ID	320	0.49%
MIAMI	FL	319	0.49%
WASHINGTON	DC	315	0.48%
SPARKS	NV	308	0.47%

Destination City	Destination State	Number of Moves	Percentage of Moves from CA
SALT LAKE CITY	UT	294	0.45%
MESA	AZ	294	0.45%
HONOLULU	HI	290	0.44%
ALBUQUERQUE	NM	287	0.44%
PRESCOTT	AZ	279	0.43%
VANCOUVER	WA	257	0.39%
GRANTS PASS	OR	244	0.37%
NORTH LAS VEGAS	NV	241	0.37%
BOULDER	СО	238	0.36%
SANTA FE	NM	229	0.35%
CHARLOTTE	NC	225	0.34%
CHANDLER	AZ	222	0.34%
GILBERT	AZ	221	0.34%
FORT WORTH	TX	207	0.32%
BELLEVUE	WA	202	0.31%
BROOKLYN	NY	199	0.30%
EUGENE	OR	196	0.30%
ORLANDO	FL	192	0.29%
TEMPE	AZ	192	0.29%
NASHVILLE	TN	190	0.29%
FORT LAUDERDALE	FL	189	0.29%
SPOKANE	WA	188	0.29%
IRVING	TX	187	0.29%
MINNEAPOLIS	MN	187	0.29%

Source: National Establishment Time Series, 1990 – 2019, NETS Database.

## **APPENDIX 2: Composite Rank**

Ranking	Tier Boundary	Color
Top Tier (Highest Cost)	≥ 3.500	
Second Tier	3.01 - 3.49	
Third Tier	3.00	
Fourth Tier	2.40 - 2.99	
Fifth Tier (Lowest Cost)	< 2.40	
No Data	N/A	

City	State	Sales Tax	Utility Tax	Bus License Fee	Avg Office Rent	FBI Crime Index	Median Home Value	Minimum Wage	Average
<b>Culver City</b>	CA	5	5	5	5	5	5	4	4.86
Seattle	WA	5	4	5	5	5	5	5	4.86
San Francisco	CA	3	5	5	5	5	5	5	4.71
Irwindale	CA	5	5	4		5		4	4.60
San Jose	CA	4	4	5	5	4	5	5	4.57
Los Angeles	CA	4	5	5	5	4	4	5	4.57
Inglewood	CA	5	5	5	5	3	4	4	4.43
El Segundo	CA	4	2	5	5	5	5	4	4.29
Long Beach	CA	5	4	5	4	4	4	4	4.29
Covina	CA	5	4	4		4	4	4	4.17
Bellevue	WA	5	4	3	5	4	5	3	4.14
Torrance	CA	4	4	5	5	2	5	4	4.14
Palm Springs	CA	4	4	4		5	3	4	4.00
Portland	OR	4	4	5	4	5	3	3	4.00
Cerritos	CA	4	1	5	4	4	5	4	3.86
Pomona	CA	5	5	3	3	4	3	4	3.86
Santa Fe Springs	CA	5	4	4	2	5	3	4	3.86
Redondo Beach	CA	4	3	4		3	5	4	3.83
Los Alamitos	CA	4	4	5	3	1	5	4	3.71
Monrovia	CA	5	1	4	4	3	5	4	3.71
Azusa	CA	5	3	5		2	3	4	3.67
Seal Beach	CA	3	5	4		3	3	4	3.67
Westminster	CA	3	3			4	4	4	3.60
Claremont	CA	4	4	3	3	3	4	4	3.57
La Verne	CA	5	4	2		2	4	4	3.50
Montclair	CA	4	3	2		5	3	4	3.50
Rialto	CA	2	5	3		5	2	4	3.50
Vancouver	WA	3	5	5	1	5	2	3	3.43
West Covina	CA	4	1	5	3	3	4	4	3.43
Whittier	CA	5	4	3	1	3	4	4	3.43
Needles	CA	2	2	4		5		4	3.40
Boulder	СО	3	1		4	4	5	3	3.33
San Dimas	CA	4	1	4		3	4	4	3.33

Ranking	Tier Boundary	Color
Top Tier (Highest Cost)	≥ 3.500	
Second Tier	3.01 - 3.49	
Third Tier	3.00	
Fourth Tier	2.40 - 2.99	
Fifth Tier (Lowest Cost)	< 2.40	
No Data	N/A	

City	State	Sales Tax	Utility Tax	Bus License Fee	Avg Office Rent	FBI Crime Index	Median Home Value	Minimum Wage	Average
Carson	CA	5	2	4	2	3	3	4	3.29
Costa Mesa	CA	2	1	2	5	4	5	4	3.29
Denver	СО	3	1	1	5	5	3	5	3.29
Diamond Bar	CA	4	1	3	4	2	5	4	3.29
Huntington Beach	CA	2	4	3	3	2	5	4	3.29
Newport Beach	CA	2	1	4	5	2	5	4	3.29
Norwalk	CA	5	4	3	2	2	3	4	3.29
Santa Ana	CA	4	4	2	3	3	3	4	3.29
Spokane	WA	4	4	5	1	5	1	3	3.29
Big Bear Lake	CA	2	1	4		5	3	4	3.17
Glendora	CA	5	1	1		4	4	4	3.17
Indio	CA	3	4	3		3	2	4	3.17
La Palma	CA	3	4	2		2	4	4	3.17
Lomita	CA	5	1	4		1	4	4	3.17
San Bernardino	CA	3	5		1	5	1	4	3.17
Stanton	CA	3	4	4		1	3	4	3.17
Riverside	CA	3	4	3	1	4	3	4	3.14
Tustin	CA	2	1	1	5	4	5	4	3.14
Artesia	CA	4	1			2	4	4	3.00
Baldwin Park	CA	4	2	3		2	3	4	3.00
Barstow	CA	3	1	4		5	1	4	3.00
Buena Park	CA	2	2	1	4	4	4	4	3.00
Colton	CA	2	5	3	1	4	2	4	3.00
Desert Hot Springs	CA	2	5	2		4	1	4	3.00
Duarte	CA	5	1	4		1	3	4	3.00
Industry	CA	4	1	1		5		4	3.00
Irvine	CA	2	2	2	5	1	5	4	3.00
Laguna Hills	CA	2	1		5	1	5	4	3.00
Moreno Valley	CA	2	4	2		4	2	4	3.00
Norco	CA	3	1	3		3	4	4	3.00
Placentia	CA	3	3	2		2	4	4	3.00

Ranking	Tier Boundary	Color
Top Tier (Highest Cost)	≥ 3.500	
Second Tier	3.01 - 3.49	
Third Tier	3.00	
Fourth Tier	2.40 - 2.99	
Fifth Tier (Lowest Cost)	< 2.40	
No Data	N/A	

City	State	Sales Tax	Utility Tax	Bus License Fee	Avg Office Rent	FBI Crime Index	Median Home Value	Minimu m Wage	Average
Brea	CA	2	1	1	4	4	4	4	2.86
San Juan Capistrano	CA	2	1	3	4	1	5	4	2.86
Austin	TX	3		1	5	5	2	1	2.83
Blythe	CA	3	1	3		5	1	4	2.83
Coachella	CA	3	4	3		2	1	4	2.83
La Mirada	CA	4	1	3		1	4	4	2.83
Laguna Beach	CA	2	1	4		1	5	4	2.83
Lake Elsinore	CA	3	1	3		4	2	4	2.83
Rancho Mirage	CA	2	1	1		5	4	4	2.83
Walnut	CA	4	1	2		1	5	4	2.83
Indian Wells	CA	2	1	3		4		4	2.80
Tempe	AZ	3	2	2	2	5	2	3	2.71
Anaheim	CA	2	1	2	3	3	4	4	2.71
Fountain Valley	CA	3	1	3	1	2	5	4	2.71
Honolulu	HI	1	1	1	5	4	5	2	2.71
San Clemente	CA	2	1	3	3	1	5	4	2.71
Upland	CA	2	1	4	1	3	4	4	2.71
Canyon Lake	CA	2	3	3		1	3	4	2.67
Fullerton	CA	2	1	2		3	4	4	2.67
Hemet	CA	3	1	2		5	1	4	2.67
Highland	CA	2	1	4		3	2	4	2.67
Perris	CA	2	1	3		4	2	4	2.67
Redlands	CA	3	1		1	4	3	4	2.67
Reno	NV	3		4	2	3	2	2	2.67
Salt Lake City	UT	2		5	1	5	2	1	2.67
San Jacinto	CA	3	1	3		4	1	4	2.67
Tucson	AZ	3	3	1		5	1	3	2.67
Twentynine Palms	CA	2	5	3		1	1	4	2.67
Villa Park	CA	2	1	3		1	5	4	2.67
Yorba Linda	CA	2	3	1		1	5	4	2.67
Loma Linda	CA	2	1			3	3	4	2.60

Ranking	Tier Boundary	Color
Top Tier (Highest Cost)	≥ 3.500	
Second Tier	3.01 - 3.49	
Third Tier	3.00	
Fourth Tier	2.40 - 2.99	
Fifth Tier (Lowest Cost)	< 2.40	
No Data	N/A	

City	State	Sales Tax	Utility Tax	Bus License Fee	Avg Office Rent	FBI Crime Index	Median Home Value	Minimu m Wage	Average
Ontario	CA	2	1	3	2	3	3	4	2.57
Chino Hills	CA	2	1	2	4	1	4	4	2.57
Colorado Springs	СО	3	1	3	1	5	2	3	2.57
Corona	CA	3	1	2	3	2	3	4	2.57
Garden Grove	CA	3	1	2	1	3	4	4	2.57
Laguna Niguel	CA	2	1	1	4	1	5	4	2.57
Mission Viejo	CA	2	1	1	4	1	5	4	2.57
Orange	CA	2	1	2	4	1	4	4	2.57
Palm Desert	CA	2	1	2	2	5	2	4	2.57
Rancho Cucamonga	CA	2	1	4	2	2	3	4	2.57
Scottsdale	AZ	3	1	2	4	2	3	3	2.57
Dallas	TX	3		1	4	5	1	1	2.50
Eastvale	CA	2	1	3		1	4	4	2.50
Houston	TX	3		1	4	5	1	1	2.50
La Habra	CA	3	1	1		2	4	4	2.50
La Quinta	CA	3	1	1		3	3	4	2.50
Las Vegas	NV	3		3	2	4	1	2	2.50
Sparks	NV	3	1	4		3	2	2	2.50
Aliso Viejo	CA	2	1	1	4	1	4	4	2.43
Chandler	AZ	3	2	1	3	3	2	3	2.43
Phoenix	AZ	3	2	1	2	5	1	3	2.43
Temecula	CA	3	1	1	2	3	3	4	2.43
Calimesa	CA	2		1		4	1	4	2.40
Apple Valley	CA	2	1	4		2	1	4	2.33
Banning	CA	2	1	4		2	1	4	2.33
Beaumont	CA	2	2	2		2	2	4	2.33
Chino	CA	2	1	1		3	3	4	2.33
Dana Point	CA	2	1	1		1	5	4	2.33
Eugene	OR	1	1	2		5	2	3	2.33
Fontana	CA	2	1	2		2	3	4	2.33
Jurupa Valley	CA	2	1	1		3	3	4	2.33

Ranking	Tier Boundary	Color
Top Tier (Highest Cost)	≥ 3.500	
Second Tier	3.01 - 3.49	
Third Tier	3.00	
Fourth Tier	2.40 - 2.99	
Fifth Tier (Lowest Cost)	< 2.40	
No Data	N/A	

City	State	Sales Tax	Utility Tax	Bus License Fee	Avg Office Rent	FBI Crime Index	Median Home Value	Minimu m Wage	Average
Menifee	CA	3	1	2		2	2	4	2.33
Prescott	AZ	4	2	1		2	2	3	2.33
Victorville	CA	3	1	3		3	1	3	2.33
Wildomar	CA	3	1	2		2	2	4	2.33
Cypress	CA	2	1	1	3	1	4	4	2.29
Murrieta	CA	3	1	2	2	1	3	4	2.29
North Las Vegas	NV	3	1	4	1	4	1	2	2.29
Rancho Santa Margarita	CA	2	1	1	3	1	4	4	2.29
Bend	OR	1	1	3		2	3	3	2.17
Cathedral City	CA	3	2	1		1	2	4	2.17
<b>Grand Terrace</b>	CA	2	1	2		2	2	4	2.17
Hesperia	CA	2	1	3		2	1	4	2.17
Yucca Valley	CA	3	1	2		2	1	4	2.17
Beaverton	OR	1	1	4	1	2	3	3	2.14
Lake Forest	CA	2	1	1	2	1	4	4	2.14
Minneapolis	MN	1	1	1	3	5	1	3	2.14
Adelanto	CA	2	1	2		2	1	4	2.00
Gardnerville	NV	1	1	4			2	2	2.00
Gilbert	AZ	3	2	1	2	1	2	3	2.00
Grants Pass	OR	1	1	2		4	1	3	2.00
Henderson	NV	1	1	4	2	2	2	2	2.00
Mesa	AZ	3	2	1	1	3	1	3	2.00
San Antonio	TX	3	1	1	2	5	1	1	2.00
Santa Fe	NM	3	1	1	2		2	3	2.00
Yucaipa	CA	2	1	2		1	2	4	2.00
Carson City	NV	1	1	4	1		2	2	1.83
Laguna Woods	CA	2	1	1		1	2	4	1.83
Irving	TX	3	1	1	2	3	1	1	1.71
Fort Worth	TX	3	1	1	1	4	1	1	1.71
Lake Havasu City	AZ	1	1	2		1	1	3	1.50
Boise	ID	1	1	1	1	2	2	1	1.29
Albuquerque	NM	1		1	1		1	2	1.20

# **Sales Tax**

Ranking	Tier Boundary	Color
Top Tier (Highest Cost)	≥ 10.00%	
Second Tier	9.00% - 9.50%	
Third Tier	7.80% - 8.85%	
Fourth Tier	7.75%	
Fifth Tier (Lowest Cost)	< 7.75%	
No Data	N/A	

City	State	Sales Tax	Tie
Santa Fe Springs	CA	10.50%	
Azusa	CA	10.25%	
Carson	CA	10.25%	
Covina	CA	10.25%	
Culver City	CA	10.25%	
Duarte	CA	10.25%	
Glendora	CA	10.25%	
Irwindale	CA	10.25%	
La Verne	CA	10.25%	
Lomita	CA	10.25%	
Long Beach	CA	10.25%	
	CA		
Monrovia	+	10.25%	
Norwalk	CA	10.25%	
Pomona	CA	10.25%	
Whittier	CA	10.25%	
Seattle	WA	10.25%	
Bellevue	CA	10.10%	
Inglewood	CA	10.00%	
Artesia	CA	9.50%	
Baldwin Park	CA	9.50%	
Cerritos	CA	9.50%	
Claremont	CA	9.50%	
Diamond Bar	CA	9.50%	
El Segundo	CA	9.50%	
Industry	CA	9.50%	
La Mirada	CA	9.50%	
Los Angeles	CA	9.50%	
Redondo Beach	CA	9.50%	
San Dimas	CA	9.50%	
Torrance	CA	9.50%	
Walnut	CA	9.50%	
West Covina	CA	9.50%	
Prescott	CA	9.50%	
San Jose	CA	9.38%	
Los Alamitos	CA	9.25%	
Palm Springs	CA	9.25%	
Santa Ana	CA	9.25%	
Portland	OR	9.25%	
	CA	9.23%	
Montclair	WA	9.00%	
Spokane	1		
Boulder	CO	8.85%	
Denver	CO	8.81%	
Barstow	CA	8.75%	
Blythe	CA	8.75%	
Cathedral City	CA	8.75%	
Coachella	CA	8.75%	
Corona	CA	8.75%	
Fountain Valley	CA	8.75%	
Garden Grove	CA	8.75%	
Hemet	CA	8.75%	
Indio	CA	8.75%	
La Palma	CA	8.75%	
La Quinta	CA	8.75%	

Lake Elsinore	CA	8.75%	
Menifee	CA	8.75%	
Murrieta	CA	8.75%	
Norco	CA	8.75%	
Placentia	CA	8.75%	
Redlands	CA	8.75%	
Riverside	CA	8.75%	
San Bernardino	CA	8.75%	
San Jacinto	CA	8.75%	
Seal Beach	CA	8.75%	
Stanton	CA	8.75%	
Temecula	CA	8.75%	
Victorville	CA	8.75%	
Westminster	CA	8.75%	
Wildomar	CA	8.75%	
Yucca Valley	CA	8.75%	
Tucson	AZ	8.70%	
San Francisco	CA	8.63%	
Phoenix	AZ	8.60%	
Vancouver	WA	8.50%	
North Las Vegas	NV	8.38%	
Las Vegas	NV	8.38%	
Santa Fe	NM	8.31%	
	+		
Mesa	AZ NV	8.30%	
Sparks	+ +	8.27%	
Reno	NV	8.27%	
Austin	TX	8.25%	
Dallas	TX	8.25%	
Houston	TX	8.25%	
La Habra	CA	8.25%	
San Antonio	TX	8.25%	
Fort Worth	TX	8.25%	
Irving	TX	8.25%	
Colorado Springs	СО	8.20%	
Tempe	AZ	8.10%	
Scottsdale	AZ	8.05%	
Chandler	AZ	7.80%	
Gilbert	AZ	7.80%	
Adelanto	CA	7.75%	
Aliso Viejo	CA	7.75%	
Anaheim	CA	7.75%	
Apple Valley	CA	7.75%	
Banning	CA	7.75%	
Beaumont	CA	7.75%	
Big Bear Lake	CA	7.75%	
Brea	CA	7.75%	
Buena Park	CA	7.75%	
Calimesa	CA	7.75%	
Canyon Lake	CA	7.75%	
Chino	CA	7.75%	
Chino Hills	CA	7.75%	
Colton	CA	7.75%	
Costa Mesa	CA	7.75%	
Cypress	CA	7.75%	
7 F			

Dana Point	CA	7.75%
Desert Hot Springs	CA	7.75%
Eastvale	CA	7.75%
Fontana	CA	7.75%
Fullerton	CA	7.75%
Grand Terrace	CA	7.75%
Hesperia	CA	7.75%
Highland	CA	7.75%
Huntington Beach	CA	7.75%
Indian Wells	CA	7.75%
Irvine	CA	7.75%
Jurupa Valley	CA	7.75%
Laguna Beach	CA	7.75%
Laguna Hills	CA	7.75%
Laguna Niguel	CA	7.75%
Laguna Woods	CA	7.75%
Lake Forest	CA	7.75%
Loma Linda	CA	7.75%
Mission Viejo	CA	7.75%
Moreno Valley	CA	7.75%
Needles	CA	7.75%
Newport Beach	CA	7.75%
Ontario	CA	7.75%
Orange	CA	7.75%
Palm Desert	CA	7.75%
Perris	CA	7.75%
Rancho Cucamonga	CA	7.75%
Rancho Mirage	CA	7.75%
Rancho Santa Margarita	CA	7.75%
Rialto	CA	7.75%
Salt Lake City	UT	7.75%
San Clemente	CA	7.75%
San Juan Capistrano	CA	7.75%
Tustin	CA	7.75%
Twentynine Palms	CA	7.75%
Upland	CA	7.75%
Villa Park	CA	7.75%
Yorba Linda	CA	7.75%
Yucaipa	CA	7.75%
Carson City	NV	7.60%
Lake Havasu City	ΑZ	7.60%
Gardnerville	NV	7.10%
Minneapolis	MN	6.88%
Henderson	NV	6.00%
Boise	ID	6.00%
Honolulu	HI	4.50%
Albuquerque	NM	0.00%
Bend	OR	0.00%
Grants Pass	OR	0.00%
Eugene	OR	0.00%
Beaverton	OR	0.00%

# **Utility Tax**

Ranking	Tier Boundary	Color
Top Tier (Highest Cost)	≥ 7.00%	
Second Tier	5.00% - 6.50%	
Third Tier	3.50% - 4.75%	
Fourth Tier	0.00% - 3.00%	
Fifth Tier (Lowest Cost)	0.00%	
No Data	N/A	

City	State	Utility Tax	Tie
Vancouver	WA	28.90%	
Colton	CA	12.50%	
Culver City	CA	11.00%	
Los Angeles	CA	10.00%	
Seal Beach	CA	10.00%	
Pomona	CA	9.00%	
Twentynine Palms	CA	9.00%	
Inglewood	CA	8.00%	
Rialto	CA	8.00%	
San Bernardino	CA	7.75%	
Irwindale	CA	7.50%	
San Francisco	CA	7.50%	
Desert Hot Springs	CA	7.00%	
Riverside	CA	6.50%	
Torrance	CA	6.50%	
Covina	CA	6.00%	
Indio	CA	6.00%	
La Verne	CA	6.00%	
Los Alamitos	CA	6.00%	
Seattle	WA	6.00%	
Spokane	WA	6.00%	
Moreno Valley	CA	5.75%	
Claremont	CA	5.50%	
Norwalk	CA	5.50%	
Santa Ana	CA	5.50%	
Bellevue	WA	5.00%	
Coachella	CA	5.00%	
Huntington Beach	CA	5.00%	
La Palma	CA	5.00%	
Long Beach	CA	5.00%	
Palm Springs	CA	5.00%	
Portland	OR	5.00%	
San Jose	CA	5.00%	
Santa Fe Springs	CA	5.00%	
Stanton	CA	5.00%	
Whittier	CA	5.00%	
Redondo Beach	CA	4.75%	
Tucson	AZ	4.75%	
Azusa	CA	4.00%	
Westminster	CA	4.00%	
	CA	4.00%	
Yorba Linda			
Canyon Lake Montclair	CA CA	3.95%	
		3.89%	
Placentia Baldwin Park	CA	3.50%	
	CA CA	3.00%	
Beaumont Buona Bark		3.00%	
Buena Park	CA	3.00%	
Cathedral City	CA	3.00%	
El Segundo	CA	3.00%	
Chandler	AZ	2.75%	
Prescott	AZ	2.75%	
Phoenix	AZ	2.70%	

Needles	CA	2.50%
Carson	CA	2.00%
Mesa	AZ	2.00%
Tempe	AZ	1.80%
Gilbert	AZ	1.50%
Irvine	CA	1.50%
Adelanto	CA	0.00%
Aliso Viejo	CA	0.00%
Anaheim	CA	0.00%
Apple Valley	CA	0.00%
Artesia	CA	0.00%
Banning	CA	0.00%
Barstow	CA	0.00%
Beaverton	OR	0.00%
Bend	OR	0.00%
Big Bear Lake	CA	0.00%
Blythe	CA	0.00%
Boise	ID	0.00%
Boulder	СО	0.00%
Brea	CA	0.00%
Carson City	NV	0.00%
Cerritos	CA	0.00%
Chino	CA	0.00%
Chino Hills	CA	0.00%
Colorado Springs	СО	0.00%
Corona	CA	0.00%
Costa Mesa	CA	0.00%
Cypress	CA	0.00%
Dana Point	CA	0.00%
Denver	СО	0.00%
Diamond Bar	CA	0.00%
Duarte	CA	0.00%
Eastvale	CA	0.00%
Eugene	OR	0.00%
Fontana	CA	0.00%
Fort Worth	TX	0.00%
Fountain Valley	CA	0.00%
Fullerton	CA	0.00%
Garden Grove	CA	0.00%
Gardnerville	NV	0.00%
Glendora	CA	0.00%
Grand Terrace	CA	0.00%
Grants Pass	OR	0.00%
Hemet	CA	0.00%
Henderson	NV	0.00%
Hesperia	CA	0.00%
Highland	CA	0.00%
Honolulu	HI	0.00%
Indian Wells	CA	0.00%
Industry	CA	0.00%
Irving	TX	0.00%
Jurupa Valley	CA	0.00%
La Habra	CA	0.00%
/10010	CA	3.00 /0

La Mirada	CA	0.00%	
La Quinta	CA	0.00%	
Laguna Beach	CA	0.00%	
Laguna Hills	CA	0.00%	
Laguna Niguel	CA	0.00%	
Laguna Woods	CA	0.00%	
Lake Elsinore	CA	0.00%	
Lake Forest	CA	0.00%	
Lake Havasu City	ΑZ	0.00%	
Loma Linda	CA	0.00%	
Lomita	CA	0.00%	
Menifee	CA	0.00%	
Minneapolis	MN	0.00%	
Mission Viejo	CA	0.00%	
Monrovia	CA	0.00%	
Murrieta	CA	0.00%	
Newport Beach	CA	0.00%	
Norco	CA	0.00%	
North Las Vegas	NV	0.00%	
Ontario	CA	0.00%	
Orange	CA	0.00%	
Palm Desert	CA	0.00%	
Perris	CA	0.00%	
Rancho Cucamonga	CA	0.00%	
Rancho Mirage	CA	0.00%	
Rancho Santa Margarita	CA	0.00%	
Redlands	CA	0.00%	
San Antonio	TX	0.00%	
San Clemente	CA	0.00%	
San Dimas	CA	0.00%	
San Jacinto	CA	0.00%	
San Juan Capistrano	CA	0.00%	
Santa Fe	NM	0.00%	
Scottsdale	ΑZ	0.00%	
Sparks	NV	0.00%	
Temecula	CA	0.00%	
Tustin	CA	0.00%	
Upland	CA	0.00%	
Victorville	CA	0.00%	
Villa Park	CA	0.00%	
Walnut	CA	0.00%	
West Covina	CA	0.00%	
Wildomar	CA	0.00%	
Yucaipa	CA	0.00%	
Yucca Valley	CA	0.00%	
Albuquerque	NM		
Austin	TX		
Calimesa	CA		
Dallas	TX		
Houston	TX		
Las Vegas	NV		
Reno	NV		
Salt Lake City	UT		

These data were available for almost every city, though generally hidden deeper on the city's website than Sales Tax. We included Utility User Taxes applicable to jurisdictions exactly coterminous with a subject city; special taxation districts with different borders could not be included. Utility User Taxes generally apply across utilities such as electric, gas, and telecommunications.

## **APPENDIX 5**

## **Business License Fee**

Ranking	Tier Boundary	Color
Top Tier (Highest Cost)	≥ \$500	
Second Tier	\$200 - \$499	
Third Tier	\$100 - \$199	
Fourth Tier	\$50 - \$99	
Fifth Tier (Lowest Cost)	\$0 - \$49	
No Data	N/A	

Portland OR \$11,050  El Segundo CA \$2,145  Vancouver WA \$1,375  Torrance CA \$1,070  San Jose CA \$971  Azusa CA \$943  San Francisco CA \$719  Salt Lake City UT \$711  Long Beach CA \$654  Los Angeles CA \$635  Spokane WA \$620  West Covina CA \$554  Los Alamitos CA \$552  Seattle WA \$543  Cerritos CA \$528  Culver City CA \$504  Reno NV \$499  Redondo Beach CA \$412  Monrovia CA \$356  North Las Vegas NV \$350  Needles CA \$339  Highland CA \$310  Sparks NV \$305  Carson CA \$274  Rancho Cucamonga CA \$273  Santa Fe Springs CA \$223  Lomita CA \$223  Lirwindale CA \$217  Covina CA \$220  Gardnerville NV \$200  San Jacinto CA \$190  Colton CA \$176  Villa Park CA \$171	City	State	Business	Tier
El Segundo         CA         \$2,145           Vancouver         WA         \$1,375           Torrance         CA         \$1,070           San Jose         CA         \$971           Azusa         CA         \$943           San Francisco         CA         \$719           Salt Lake City         UT         \$711           Long Beach         CA         \$654           Los Angeles         CA         \$635           Spokane         WA         \$620           West Covina         CA         \$597           Inglewood         CA         \$554           Los Alamitos         CA         \$552           Seattle         WA         \$543           Cerritos         CA         \$552           Ceattle         WA         \$543           Cerritos         CA         \$528           Culver City         CA         \$552           Seattle         WA         \$543           Cerritos         CA         \$442           Reno         NV         \$499           Redondo Beach         CA         \$442           Palm Springs         CA         \$4412	Portland	OR		
Vancouver         WA         \$1,375           Torrance         CA         \$1,070           San Jose         CA         \$971           Azusa         CA         \$943           San Francisco         CA         \$719           Salt Lake City         UT         \$711           Long Beach         CA         \$654           Los Angeles         CA         \$635           Spokane         WA         \$620           West Covina         CA         \$597           Inglewood         CA         \$554           Los Alamitos         CA         \$554           Cas Alamitos         CA         \$552           Seattle         WA         \$543           Cerritos         CA         \$552           Cautler City         CA         \$554           Reno         NV         \$499           Redondo Beach         CA         \$442           Palm Springs         CA         \$4412           Monrovia         CA         \$4442           Palm Springs         CA         \$431           Duarte         CA         \$412           Monrovia         CA         \$356				
Torrance         CA         \$1,070           San Jose         CA         \$971           Azusa         CA         \$943           San Francisco         CA         \$719           Salt Lake City         UT         \$711           Long Beach         CA         \$654           Los Angeles         CA         \$635           Spokane         WA         \$620           West Covina         CA         \$557           Inglewood         CA         \$554           Los Alamitos         CA         \$552           Seattle         WA         \$543           Cerritos         CA         \$552           Seattle         WA         \$543           Cerritos         CA         \$554           Culver City         CA         \$504           Reno         NV         \$499           Redondo Beach         CA         \$470           Newport Beach         CA         \$442           Palm Springs         CA         \$431           Duarte         CA         \$442           Monrovia         CA         \$356           North Las Vegas         NV         \$350      <		1		
San Jose         CA         \$971           Azusa         CA         \$943           San Francisco         CA         \$719           Salt Lake City         UT         \$711           Long Beach         CA         \$654           Los Angeles         CA         \$635           Spokane         WA         \$620           West Covina         CA         \$557           Inglewood         CA         \$554           Los Alamitos         CA         \$552           Seattle         WA         \$543           Cerritos         CA         \$528           Culver City         CA         \$504           Reno         NV         \$499           Redondo Beach         CA         \$470           Newport Beach         CA         \$442           Palm Springs         CA         \$431           Duarte         CA         \$412           Monrovia         CA         \$356           North Las Vegas         NV         \$350           Needles         CA         \$344           Upland         CA         \$344           Upland         CA         \$344		ļ		
Azusa         CA         \$943           San Francisco         CA         \$719           Salt Lake City         UT         \$711           Long Beach         CA         \$654           Los Angeles         CA         \$635           Spokane         WA         \$620           West Covina         CA         \$597           Inglewood         CA         \$554           Los Alamitos         CA         \$552           Seattle         WA         \$543           Cerritos         CA         \$528           Culver City         CA         \$504           Reno         NV         \$499           Redondo Beach         CA         \$470           Newport Beach         CA         \$442           Palm Springs         CA         \$431           Duarte         CA         \$442           Palm Springs         CA         \$431           Duarte         CA         \$442           Monrovia         CA         \$356           North Las Vegas         NV         \$350           Needles         CA         \$344           Upland         CA         \$344 <tr< td=""><td></td><td>1</td><td></td><td></td></tr<>		1		
San Francisco         CA         \$719           Salt Lake City         UT         \$711           Long Beach         CA         \$654           Los Angeles         CA         \$635           Spokane         WA         \$620           West Covina         CA         \$597           Inglewood         CA         \$554           Los Alamitos         CA         \$552           Seattle         WA         \$543           Cerritos         CA         \$528           Culver City         CA         \$504           Reno         NV         \$499           Redondo Beach         CA         \$470           Newport Beach         CA         \$442           Palm Springs         CA         \$4412           Monrovia         CA         \$431           Duarte         CA         \$442           Monrovia         CA         \$356           North Las Vegas         NV         \$350           Needles         CA         \$344           Upland         CA         \$343           Highland         CA         \$339           Highland         CA         \$342      <		1		
Salt Lake City         UT         \$711           Long Beach         CA         \$654           Los Angeles         CA         \$635           Spokane         WA         \$620           West Covina         CA         \$597           Inglewood         CA         \$554           Los Alamitos         CA         \$552           Seattle         WA         \$543           Cerritos         CA         \$528           Culver City         CA         \$504           Reno         NV         \$499           Redondo Beach         CA         \$470           Newport Beach         CA         \$442           Palm Springs         CA         \$442           Palm Springs         CA         \$4412           Monrovia         CA         \$442           Palm Springs         CA         \$412           Monrovia         CA         \$431           Duarte         CA         \$412           Monrovia         CA         \$356           North Las Vegas         NV         \$350           Needles         CA         \$344           Upland         CA         \$339		1		
Long Beach         CA         \$654           Los Angeles         CA         \$635           Spokane         WA         \$620           West Covina         CA         \$597           Inglewood         CA         \$554           Los Alamitos         CA         \$552           Seattle         WA         \$543           Cerritos         CA         \$528           Culver City         CA         \$504           Reno         NV         \$499           Redondo Beach         CA         \$442           Palm Springs         CA         \$442           Palm Springs         CA         \$4412           Monrovia         CA         \$431           Duarte         CA         \$412           Monrovia         CA         \$356           North Las Vegas         NV         \$350           Needles         CA         \$344           Upland         CA         \$343           Highland         CA         \$344           Upland         CA         \$344           Upland         CA         \$339           Highland         CA         \$294		1		
Los Angeles         CA         \$635           Spokane         WA         \$620           West Covina         CA         \$597           Inglewood         CA         \$554           Los Alamitos         CA         \$552           Seattle         WA         \$543           Cerritos         CA         \$528           Culver City         CA         \$504           Reno         NV         \$499           Redondo Beach         CA         \$470           Newport Beach         CA         \$442           Palm Springs         CA         \$431           Duarte         CA         \$412           Monrovia         CA         \$356           North Las Vegas         NV         \$350           Needles         CA         \$344           Upland         CA         \$310           Sparks         NV         \$305           Carson         CA         \$234           Lighand         CA         \$231           Sparks         NV         \$305           Carson         CA         \$228           Baning         CA         \$275           San Dimas	,			
Spokane         WA         \$620           West Covina         CA         \$597           Inglewood         CA         \$554           Los Alamitos         CA         \$552           Seattle         WA         \$543           Cerritos         CA         \$528           Culver City         CA         \$504           Reno         NV         \$499           Redondo Beach         CA         \$4470           Newport Beach         CA         \$442           Palm Springs         CA         \$431           Duarte         CA         \$412           Monrovia         CA         \$356           North Las Vegas         NV         \$350           Needles         CA         \$344           Upland         CA         \$349           Highland         CA         \$310           Sparks         NV         \$305           Carson         CA         \$289           Barstow         CA         \$289           Barstow         CA         \$228           Banning         CA         \$275           San Dimas         CA         \$274           Rancho		1		
West Covina         CA         \$597           Inglewood         CA         \$554           Los Alamitos         CA         \$552           Seattle         WA         \$543           Cerritos         CA         \$528           Culver City         CA         \$504           Reno         NV         \$499           Redondo Beach         CA         \$4470           Newport Beach         CA         \$442           Palm Springs         CA         \$431           Duarte         CA         \$4412           Monrovia         CA         \$356           North Las Vegas         NV         \$350           Needles         CA         \$344           Upland         CA         \$344           Upland         CA         \$339           Highland         CA         \$339           Highland         CA         \$310           Sparks         NV         \$305           Carson         CA         \$289           Barstow         CA         \$289           Barstow         CA         \$2285           Baning         CA         \$273           San Dim		1		
Inglewood         CA         \$554           Los Alamitos         CA         \$552           Seattle         WA         \$543           Cerritos         CA         \$528           Culver City         CA         \$504           Reno         NV         \$499           Redondo Beach         CA         \$470           Newport Beach         CA         \$442           Palm Springs         CA         \$431           Duarte         CA         \$412           Monrovia         CA         \$356           North Las Vegas         NV         \$350           Needles         CA         \$344           Upland         CA         \$339           Highland         CA         \$339           Highland         CA         \$330           Sparks         NV         \$305           Carson         CA         \$289           Barstow         CA         \$289           Barstow         CA         \$285           Banning         CA         \$275           San Dimas         CA         \$273           Santa Fe Springs         CA         \$224           L	-	1		
Los Alamitos				
Seattle         WA         \$543           Cerritos         CA         \$528           Culver City         CA         \$504           Reno         NV         \$499           Redondo Beach         CA         \$470           Newport Beach         CA         \$442           Palm Springs         CA         \$431           Duarte         CA         \$412           Monrovia         CA         \$356           North Las Vegas         NV         \$350           Needles         CA         \$344           Upland         CA         \$339           Highland         CA         \$339           Highland         CA         \$310           Sparks         NV         \$305           Carson         CA         \$294           Laguna Beach         CA         \$289           Barstow         CA         \$289           Barstow         CA         \$285           Banning         CA         \$275           San Dimas         CA         \$274           Rancho Cucamonga         CA         \$273           Santa Fe Springs         CA         \$264				
Cerritos         CA         \$528           Culver City         CA         \$504           Reno         NV         \$499           Redondo Beach         CA         \$470           Newport Beach         CA         \$442           Palm Springs         CA         \$431           Duarte         CA         \$412           Monrovia         CA         \$356           North Las Vegas         NV         \$350           Needles         CA         \$344           Upland         CA         \$339           Highland         CA         \$310           Sparks         NV         \$305           Carson         CA         \$294           Laguna Beach         CA         \$289           Barstow         CA         \$285           Banning         CA         \$275           San Dimas         CA         \$273           Santa Fe Springs         CA         \$264           Lomi		1		
Culver City         CA         \$504           Reno         NV         \$499           Redondo Beach         CA         \$470           Newport Beach         CA         \$442           Palm Springs         CA         \$431           Duarte         CA         \$412           Monrovia         CA         \$356           North Las Vegas         NV         \$350           Needles         CA         \$344           Upland         CA         \$339           Highland         CA         \$310           Sparks         NV         \$305           Carson         CA         \$231           Sparks         NV         \$305           Carson         CA         \$289           Barstow         CA         \$289           Barstow         CA         \$289           Banning         CA         \$275           San Dimas         CA         \$274           Rancho Cucamonga         CA         \$273           Santa Fe Springs         CA         \$264           Lomita         CA         \$255           Big Bear Lake         CA         \$221 <t< td=""><td></td><td>1</td><td></td><td></td></t<>		1		
Reno         NV         \$499           Redondo Beach         CA         \$470           Newport Beach         CA         \$442           Palm Springs         CA         \$431           Duarte         CA         \$412           Monrovia         CA         \$356           North Las Vegas         NV         \$350           Needles         CA         \$344           Upland         CA         \$339           Highland         CA         \$310           Sparks         NV         \$305           Carson         CA         \$294           Laguna Beach         CA         \$289           Barstow         CA         \$285           Banning         CA         \$275           San Dimas         CA         \$274           Rancho Cucamonga         CA         \$273           Santa Fe Springs         CA         \$264           Lomita         CA         \$255           Big Bear Lake         CA         \$231           Beaverton         OR         \$229           Carson City         NV         \$225           Seal Beach         CA         \$217 <tr< td=""><td></td><td>1</td><td></td><td></td></tr<>		1		
Redondo Beach         CA         \$470           Newport Beach         CA         \$442           Palm Springs         CA         \$431           Duarte         CA         \$431           Monrovia         CA         \$356           North Las Vegas         NV         \$350           Needles         CA         \$344           Upland         CA         \$339           Highland         CA         \$310           Sparks         NV         \$305           Carson         CA         \$294           Laguna Beach         CA         \$289           Barstow         CA         \$285           Banning         CA         \$275           San Dimas         CA         \$274           Rancho Cucamonga         CA         \$273           Santa Fe Springs         CA         \$264           Lomita         CA         \$255           Big Bear Lake         CA         \$231           Beaverton         OR         \$229           Carson City         NV         \$225           Seal Beach         CA         \$217           Covina         CA         \$211      <	,	1		
Newport Beach         CA         \$442           Palm Springs         CA         \$431           Duarte         CA         \$412           Monrovia         CA         \$356           North Las Vegas         NV         \$350           Needles         CA         \$344           Upland         CA         \$339           Highland         CA         \$310           Sparks         NV         \$305           Carson         CA         \$294           Laguna Beach         CA         \$294           Laguna Beach         CA         \$285           Barstow         CA         \$285           Banning         CA         \$275           San Dimas         CA         \$274           Rancho Cucamonga         CA         \$273           Santa Fe Springs         CA         \$264           Lomita         CA         \$255           Big Bear Lake         CA         \$231           Beaverton         OR         \$229           Carson City         NV         \$225           Henderson         NV         \$225           Seal Beach         CA         \$211				
Palm Springs         CA         \$431           Duarte         CA         \$412           Monrovia         CA         \$356           North Las Vegas         NV         \$350           Needles         CA         \$344           Upland         CA         \$339           Highland         CA         \$310           Sparks         NV         \$305           Carson         CA         \$294           Laguna Beach         CA         \$289           Barstow         CA         \$285           Banning         CA         \$275           San Dimas         CA         \$274           Rancho Cucamonga         CA         \$273           Santa Fe Springs         CA         \$264           Lomita         CA         \$255           Big Bear Lake         CA         \$231           Beaverton         OR         \$229           Carson City         NV         \$225           Henderson         NV         \$225           Seal Beach         CA         \$217           Covina         CA         \$211           Apple Valley         CA         \$204				
Duarte         CA         \$412           Monrovia         CA         \$356           North Las Vegas         NV         \$350           Needles         CA         \$344           Upland         CA         \$339           Highland         CA         \$310           Sparks         NV         \$305           Carson         CA         \$294           Laguna Beach         CA         \$289           Barstow         CA         \$285           Banning         CA         \$275           San Dimas         CA         \$274           Rancho Cucamonga         CA         \$274           Rancho Cucamonga         CA         \$273           Santa Fe Springs         CA         \$264           Lomita         CA         \$255           Big Bear Lake         CA         \$231           Beaverton         OR         \$229           Carson City         NV         \$225           Henderson         NV         \$225           Seal Beach         CA         \$217           Covina         CA         \$211           Apple Valley         CA         \$204 <t< td=""><td>•</td><td>1</td><td></td><td></td></t<>	•	1		
Monrovia         CA         \$356           North Las Vegas         NV         \$350           Needles         CA         \$344           Upland         CA         \$349           Highland         CA         \$310           Sparks         NV         \$305           Carson         CA         \$294           Laguna Beach         CA         \$289           Barstow         CA         \$285           Banning         CA         \$275           San Dimas         CA         \$274           Rancho Cucamonga         CA         \$274           Rancho Cucamonga         CA         \$274           Rancho Cucamonga         CA         \$274           Rancho Cucamonga         CA         \$224           Lomita         CA         \$255           Big Bear Lake         CA         \$231           Beaverton         OR         \$229           Carson City         NV         \$225           Seal Beach         CA         \$221           Covina         CA         \$217           Covina         CA         \$211           Apple Valley         CA         \$204	, -	1		
North Las Vegas         NV         \$350           Needles         CA         \$344           Upland         CA         \$339           Highland         CA         \$310           Sparks         NV         \$305           Carson         CA         \$294           Laguna Beach         CA         \$289           Barstow         CA         \$285           Banning         CA         \$275           San Dimas         CA         \$274           Rancho Cucamonga         CA         \$273           Santa Fe Springs         CA         \$264           Lomita         CA         \$255           Big Bear Lake         CA         \$231           Beaverton         OR         \$229           Carson City         NV         \$225           Henderson         NV         \$225           Seal Beach         CA         \$217           Covina         CA         \$211           Apple Valley         CA         \$204           Stanton         CA         \$202           Gardnerville         NV         \$200           San Juan Capistrano         CA         \$194 <td></td> <td>1</td> <td>\$412</td> <td></td>		1	\$412	
Needles         CA         \$344           Upland         CA         \$339           Highland         CA         \$310           Sparks         NV         \$305           Carson         CA         \$294           Laguna Beach         CA         \$289           Barstow         CA         \$285           Banning         CA         \$275           San Dimas         CA         \$274           Rancho Cucamonga         CA         \$273           Santa Fe Springs         CA         \$264           Lomita         CA         \$255           Big Bear Lake         CA         \$231           Beaverton         OR         \$229           Carson City         NV         \$225           Henderson         NV         \$225           Seal Beach         CA         \$217           Covina         CA         \$217           Covina         CA         \$204           Stanton         CA         \$204           Stanton         CA         \$202           Gardnerville         NV         \$200           San Juan Capistrano         CA         \$194				
Upland         CA         \$339           Highland         CA         \$310           Sparks         NV         \$305           Carson         CA         \$294           Laguna Beach         CA         \$289           Barstow         CA         \$285           Banning         CA         \$275           San Dimas         CA         \$274           Rancho Cucamonga         CA         \$273           Santa Fe Springs         CA         \$264           Lomita         CA         \$255           Big Bear Lake         CA         \$231           Beaverton         OR         \$229           Carson City         NV         \$225           Seal Beach         CA         \$217           Covina         CA         \$217           Covina         CA         \$211           Apple Valley         CA         \$204           Stanton         CA         \$202           Gardnerville         NV         \$200           San Juan Capistrano         CA         \$194           Canyon Lake         CA         \$190           Colton         CA         \$176 <td></td> <td>1</td> <td>\$350</td> <td></td>		1	\$350	
Highland		1	\$344	
Sparks         NV         \$305           Carson         CA         \$294           Laguna Beach         CA         \$289           Barstow         CA         \$285           Banning         CA         \$275           San Dimas         CA         \$274           Rancho Cucamonga         CA         \$273           Santa Fe Springs         CA         \$264           Lomita         CA         \$255           Big Bear Lake         CA         \$231           Beaverton         OR         \$229           Carson City         NV         \$225           Henderson         NV         \$225           Seal Beach         CA         \$223           Irwindale         CA         \$217           Covina         CA         \$211           Apple Valley         CA         \$204           Stanton         CA         \$202           Gardnerville         NV         \$200           San Juan Capistrano         CA         \$194           Canyon Lake         CA         \$190           Colton         CA         \$176		1		
Carson         CA         \$294           Laguna Beach         CA         \$289           Barstow         CA         \$285           Banning         CA         \$275           San Dimas         CA         \$274           Rancho Cucamonga         CA         \$273           Santa Fe Springs         CA         \$264           Lomita         CA         \$255           Big Bear Lake         CA         \$231           Beaverton         OR         \$229           Carson City         NV         \$225           Henderson         NV         \$225           Seal Beach         CA         \$223           Irwindale         CA         \$217           Covina         CA         \$211           Apple Valley         CA         \$204           Stanton         CA         \$202           Gardnerville         NV         \$200           San Juan Capistrano         CA         \$194           Canyon Lake         CA         \$190           Colton         CA         \$176				
Laguna Beach         CA         \$289           Barstow         CA         \$285           Banning         CA         \$275           San Dimas         CA         \$274           Rancho Cucamonga         CA         \$273           Santa Fe Springs         CA         \$264           Lomita         CA         \$255           Big Bear Lake         CA         \$231           Beaverton         OR         \$229           Carson City         NV         \$225           Henderson         NV         \$225           Seal Beach         CA         \$223           Irwindale         CA         \$217           Covina         CA         \$211           Apple Valley         CA         \$204           Stanton         CA         \$202           Gardnerville         NV         \$200           San Juan Capistrano         CA         \$194           Canyon Lake         CA         \$190           Colton         CA         \$176				
Barstow         CA         \$285           Banning         CA         \$275           San Dimas         CA         \$274           Rancho Cucamonga         CA         \$273           Santa Fe Springs         CA         \$264           Lomita         CA         \$255           Big Bear Lake         CA         \$231           Beaverton         OR         \$229           Carson City         NV         \$225           Henderson         NV         \$225           Seal Beach         CA         \$223           Irwindale         CA         \$217           Covina         CA         \$211           Apple Valley         CA         \$204           Stanton         CA         \$202           Gardnerville         NV         \$200           San Juan Capistrano         CA         \$194           Canyon Lake         CA         \$193           San Jacinto         CA         \$185           Victorville         CA         \$176			\$294	
Banning         CA         \$275           San Dimas         CA         \$274           Rancho Cucamonga         CA         \$273           Santa Fe Springs         CA         \$264           Lomita         CA         \$255           Big Bear Lake         CA         \$231           Beaverton         OR         \$229           Carson City         NV         \$225           Henderson         NV         \$225           Seal Beach         CA         \$223           Irwindale         CA         \$217           Covina         CA         \$211           Apple Valley         CA         \$204           Stanton         CA         \$202           Gardnerville         NV         \$200           San Juan Capistrano         CA         \$194           Canyon Lake         CA         \$193           San Jacinto         CA         \$185           Victorville         CA         \$176	-	1		
San Dimas         CA         \$274           Rancho Cucamonga         CA         \$273           Santa Fe Springs         CA         \$264           Lomita         CA         \$255           Big Bear Lake         CA         \$231           Beaverton         OR         \$229           Carson City         NV         \$225           Henderson         NV         \$225           Seal Beach         CA         \$217           Covina         CA         \$211           Apple Valley         CA         \$204           Stanton         CA         \$202           Gardnerville         NV         \$200           San Juan Capistrano         CA         \$194           Canyon Lake         CA         \$193           San Jacinto         CA         \$185           Victorville         CA         \$176	Barstow	1		
Rancho Cucamonga         CA         \$273           Santa Fe Springs         CA         \$264           Lomita         CA         \$255           Big Bear Lake         CA         \$231           Beaverton         OR         \$229           Carson City         NV         \$225           Henderson         NV         \$225           Seal Beach         CA         \$223           Irwindale         CA         \$217           Covina         CA         \$211           Apple Valley         CA         \$204           Stanton         CA         \$202           Gardnerville         NV         \$200           San Juan Capistrano         CA         \$194           Canyon Lake         CA         \$193           San Jacinto         CA         \$185           Victorville         CA         \$176		1	\$275	
Santa Fe Springs         CA         \$264           Lomita         CA         \$255           Big Bear Lake         CA         \$231           Beaverton         OR         \$229           Carson City         NV         \$225           Henderson         NV         \$225           Seal Beach         CA         \$217           Covina         CA         \$211           Apple Valley         CA         \$204           Stanton         CA         \$202           Gardnerville         NV         \$200           San Juan Capistrano         CA         \$194           Canyon Lake         CA         \$193           San Jacinto         CA         \$185           Victorville         CA         \$176		1	\$274	
Lomita         CA         \$255           Big Bear Lake         CA         \$231           Beaverton         OR         \$229           Carson City         NV         \$225           Henderson         NV         \$225           Seal Beach         CA         \$223           Irwindale         CA         \$217           Covina         CA         \$211           Apple Valley         CA         \$204           Stanton         CA         \$202           Gardnerville         NV         \$200           San Juan Capistrano         CA         \$194           Canyon Lake         CA         \$193           San Jacinto         CA         \$190           Colton         CA         \$176	Rancho Cucamonga	CA	\$273	
Big Bear Lake         CA         \$231           Beaverton         OR         \$229           Carson City         NV         \$225           Henderson         NV         \$225           Seal Beach         CA         \$223           Irwindale         CA         \$217           Covina         CA         \$211           Apple Valley         CA         \$204           Stanton         CA         \$202           Gardnerville         NV         \$200           San Juan Capistrano         CA         \$194           Canyon Lake         CA         \$193           San Jacinto         CA         \$190           Colton         CA         \$176	Santa Fe Springs	1	\$264	
Beaverton         OR         \$229           Carson City         NV         \$225           Henderson         NV         \$225           Seal Beach         CA         \$223           Irwindale         CA         \$217           Covina         CA         \$211           Apple Valley         CA         \$204           Stanton         CA         \$202           Gardnerville         NV         \$200           San Juan Capistrano         CA         \$194           Canyon Lake         CA         \$193           San Jacinto         CA         \$190           Colton         CA         \$185           Victorville         CA         \$176	Lomita	CA	\$255	
Carson City         NV         \$225           Henderson         NV         \$225           Seal Beach         CA         \$223           Irwindale         CA         \$217           Covina         CA         \$211           Apple Valley         CA         \$204           Stanton         CA         \$202           Gardnerville         NV         \$200           San Juan Capistrano         CA         \$194           Canyon Lake         CA         \$193           San Jacinto         CA         \$190           Colton         CA         \$185           Victorville         CA         \$176	Big Bear Lake		\$231	
Henderson         NV         \$225           Seal Beach         CA         \$223           Irwindale         CA         \$217           Covina         CA         \$211           Apple Valley         CA         \$204           Stanton         CA         \$202           Gardnerville         NV         \$200           San Juan Capistrano         CA         \$194           Canyon Lake         CA         \$193           San Jacinto         CA         \$190           Colton         CA         \$185           Victorville         CA         \$176	Beaverton	OR	\$229	
Seal Beach         CA         \$223           Irwindale         CA         \$217           Covina         CA         \$211           Apple Valley         CA         \$204           Stanton         CA         \$202           Gardnerville         NV         \$200           San Juan Capistrano         CA         \$194           Canyon Lake         CA         \$193           San Jacinto         CA         \$190           Colton         CA         \$185           Victorville         CA         \$176	Carson City	NV	\$225	
Irwindale         CA         \$217           Covina         CA         \$211           Apple Valley         CA         \$204           Stanton         CA         \$202           Gardnerville         NV         \$200           San Juan Capistrano         CA         \$194           Canyon Lake         CA         \$193           San Jacinto         CA         \$190           Colton         CA         \$185           Victorville         CA         \$176	Henderson	NV	\$225	
Covina         CA         \$211           Apple Valley         CA         \$204           Stanton         CA         \$202           Gardnerville         NV         \$200           San Juan Capistrano         CA         \$194           Canyon Lake         CA         \$193           San Jacinto         CA         \$190           Colton         CA         \$185           Victorville         CA         \$176	Seal Beach	CA	\$223	
Apple Valley         CA         \$204           Stanton         CA         \$202           Gardnerville         NV         \$200           San Juan Capistrano         CA         \$194           Canyon Lake         CA         \$193           San Jacinto         CA         \$190           Colton         CA         \$185           Victorville         CA         \$176	Irwindale	CA	\$217	
Stanton         CA         \$202           Gardnerville         NV         \$200           San Juan Capistrano         CA         \$194           Canyon Lake         CA         \$193           San Jacinto         CA         \$190           Colton         CA         \$185           Victorville         CA         \$176	Covina	CA	\$211	
San Juan Capistrano   CA   \$194	Apple Valley	CA	\$204	
San Juan Capistrano         CA         \$194           Canyon Lake         CA         \$193           San Jacinto         CA         \$190           Colton         CA         \$185           Victorville         CA         \$176	Stanton	CA	\$202	
Canyon Lake         CA         \$193           San Jacinto         CA         \$190           Colton         CA         \$185           Victorville         CA         \$176	Gardnerville	NV	\$200	
San Jacinto         CA         \$190           Colton         CA         \$185           Victorville         CA         \$176	San Juan Capistrano	CA	\$194	
Colton         CA         \$185           Victorville         CA         \$176	Canyon Lake	CA	\$193	
Victorville CA \$176	San Jacinto	CA	\$190	
42.0	Colton	CA	\$185	
	Victorville	CA	\$176	
	Villa Park	CA		

		N/A	
Riverside	CA	\$165	
Pomona	CA	\$158	
Claremont	CA	\$156	
Ontario	CA	\$154	
Norco	CA	\$153	
Huntington Beach	CA	\$150	
Las Vegas	NV	\$150	
Baldwin Park	CA	\$148	
La Mirada	CA	\$146	
Lake Elsinore	CA	\$145	
Indio	CA	\$144	
Norwalk	CA	\$143	
Rialto	CA	\$139	
Hesperia	CA	\$137	
Fountain Valley	CA	\$130	
Whittier	CA	\$130	
Diamond Bar	CA	\$127	
Bend	OR	\$125	
Indian Wells	CA	\$118	
San Clemente	CA	\$117	
Colorado Springs	СО	\$110	
Eastvale	CA	\$110	
Blythe	CA	\$108	
Bellevue	WA	\$104	
Coachella	CA	\$100	
Perris	CA	\$100	
Twentynine Palms	CA	\$100	
Chino Hills	CA	\$97	
Beaumont	CA	\$91	
Orange	CA	\$91	
Walnut	CA	\$91	
Hemet	CA	\$90	
Lake Havasu City	AZ	\$90	
Fontana	CA	\$85	
Santa Ana	CA	\$85	
Costa Mesa	CA	\$80	
Corona	CA	\$77	
Yucaipa	CA	\$76	
Yucaipa Anaheim	CA CA	\$76 \$75	
Anaheim	CA	\$75	
Anaheim Fullerton	CA CA	\$75 \$75	
Anaheim Fullerton Murrieta	CA	\$75	
Anaheim Fullerton Murrieta Moreno Valley	CA CA CA	\$75 \$75 \$75 \$74	
Anaheim Fullerton Murrieta Moreno Valley Garden Grove	CA CA CA CA CA	\$75 \$75 \$75 \$74 \$72	
Anaheim Fullerton Murrieta Moreno Valley Garden Grove Wildomar	CA CA CA CA CA CA CA	\$75 \$75 \$75 \$74 \$72 \$71	
Anaheim Fullerton Murrieta Moreno Valley Garden Grove Wildomar Irvine	CA CA CA CA CA CA CA CA CA	\$75 \$75 \$75 \$74 \$72 \$71	
Anaheim Fullerton Murrieta Moreno Valley Garden Grove Wildomar Irvine Montclair	CA	\$75 \$75 \$75 \$74 \$72 \$71 \$70 \$70	
Anaheim Fullerton Murrieta Moreno Valley Garden Grove Wildomar Irvine Montclair Menifee	CA	\$75 \$75 \$75 \$74 \$72 \$71 \$70 \$70	
Anaheim Fullerton Murrieta Moreno Valley Garden Grove Wildomar Irvine Montclair Menifee Placentia	CA C	\$75 \$75 \$75 \$74 \$72 \$71 \$70 \$70 \$65 \$64	
Anaheim Fullerton Murrieta Moreno Valley Garden Grove Wildomar Irvine Montclair Menifee Placentia Scottsdale	CA C	\$75 \$75 \$75 \$74 \$72 \$71 \$70 \$65 \$64	
Anaheim Fullerton Murrieta Moreno Valley Garden Grove Wildomar Irvine Montclair Menifee Placentia Scottsdale Palm Desert	CA C	\$75 \$75 \$75 \$74 \$72 \$71 \$70 \$70 \$65 \$64 \$62 \$60	
Anaheim Fullerton Murrieta Moreno Valley Garden Grove Wildomar Irvine Montclair Menifee Placentia Scottsdale Palm Desert Yucca Valley	CA C	\$75 \$75 \$75 \$74 \$72 \$71 \$70 \$65 \$64 \$62 \$60 \$59	
Anaheim Fullerton Murrieta Moreno Valley Garden Grove Wildomar Irvine Montclair Menifee Placentia Scottsdale Palm Desert	CA C	\$75 \$75 \$75 \$74 \$72 \$71 \$70 \$70 \$65 \$64 \$62 \$60	

Adelanto	CA	\$50	
Desert Hot Springs	CA	\$50	
Eugene	OR	\$50	
Grand Terrace	CA	\$50	
Grants Pass	OR	\$50	
Tempe	AZ	\$50	
Chino	CA	\$48	
La Habra	CA	\$48	
Chandler	AZ	\$45	
Jurupa Valley	CA	\$45	
Cathedral City	CA	\$42	
Tustin	CA	\$40	
Glendora	CA	\$38	
Buena Park	CA	\$38	
Albuquerque	NM	\$35	
Gilbert	AZ	\$35	
Santa Fe	NM	\$35	
Temecula	CA	\$35	
Brea	CA	\$30	
Minneapolis	MN	\$30	
Rancho Mirage	CA	\$30	
Cypress	CA	\$29	
Calimesa	CA	\$28	
La Quinta	CA	\$25	
Mesa	AZ	\$25	
Tucson	AZ	\$25	
Yorba Linda	CA	\$25	
Honolulu	HI	\$20	
Aliso Viejo	CA	\$0	
Austin	TX	\$0	
Boise	ID	\$0	
Dallas	TX	\$0	
Dana Point	CA	\$0	
Denver	СО	\$0	
Fort Worth	TX	\$0	
Houston	TX	\$0	
Industry	CA	\$0	
Irving	TX	\$0	
Laguna Niguel	CA	\$0	
Laguna Woods	CA	\$0	
Lake Forest	CA	\$0	
Mission Viejo	CA	\$0	
Phoenix	AZ	\$0	
Prescott	AZ	\$0	
Rancho Santa	CA	\$0	
Margarita Can Antonio	-		
San Antonio	TX	\$0	
Artesia	CA		
Boulder	CO		
Laguna Hills	CA		
Loma Linda	CA		
Redlands	CA		
San Bernardino	CA		
Westminster	CA		

We calculated Business License Fee as the fees that would be generally applicable to businesses attempting to set up in a given city, including administrative fees and estimated gross receipts tax for a business with \$500,000 in gross receipts and 10 employees. We did not include fire marshal fees, occupancy certificates, other location-specific fees, or gross receipts tax not due at the time of application.

## **APPENDIX 6**

# Average Office Rent (per sq. ft)

Ranking	Tier Boundary	Color
Top Tier (Highest Cost)	≥ \$33.50	
Second Tier	\$30.00 - \$33.49	
Third Tier	\$27.00 - \$29.99	
Fourth Tier	\$24.00 - \$26.99	
Fifth Tier (Lowest Cost)	\$14.50 - \$23.99	
No Data	N/A	

City	State	Avg. Office	Tier
San Francisco	CA	Rent (per sq. ft) \$87.18	
Culver City	CA	\$50.65	
San Jose	CA	\$49.98	
El Segundo	CA	\$46.40	
Seattle	WA	\$44.23	
Bellevue	WA	\$43.10	
Austin	TX	\$42.69	
Los Angeles	CA	\$42.41	
Newport Beach	CA	\$38.55	
Honolulu	HI	\$37.95	
Costa Mesa	CA	\$36.06	
Irvine	CA	\$34.49	
Torrance	CA	\$34.47	
Inglewood	CA	\$34.18	
Denver	CO	\$33.82	
Tustin	CA	\$33.75	
Laguna Hills	CA	\$33.65	
Laguna Niguel	CA	\$33.16	
Portland	OR	\$33.10	
San Juan	CA	\$31.68	
Capistrano Mission Viejo	CA	\$31.40	
Boulder	СО	\$31.38	
Aliso Viejo	CA	\$31.02	
Long Beach	CA	\$30.81	
Buena Park	CA	\$30.80	
Cerritos	CA	\$30.64	
Chino Hills	CA	\$30.61	
Monrovia	CA	\$30.56	
Orange	CA	\$30.46	
Diamond Bar	CA	\$30.37	
Dallas	TX	\$30.36	
Houston	TX	\$30.34	
Scottsdale	AZ	\$30.01	
Brea	CA	\$30.00	
Pomona	CA	\$29.71	
Los Alamitos	CA	\$29.56	
Minneapolis	MN	\$29.56	
Anaheim	CA	\$29.21	
San Clemente	CA	\$29.15	
Rancho Santa Margarita	CA	\$28.86	
Claremont	CA	\$28.44	
Santa Ana	CA	\$28.11	
West Covina	CA	\$28.02	
Huntington Beach	CA	\$27.77	
Chandler	CA	\$27.71	
Cypress	CA	\$27.54	
Corona	CA	\$27.32	
Tempe	AZ	\$26.99	
Irving	TX	\$26.96	
Ontario	CA	\$26.56	
Norwalk	CA	\$26.52	
San Antonio	TX	\$26.50	

Lake Forest	CA	\$26.42
Gilbert	AZ	\$26.40
Murrieta	CA	\$26.32
Rancho	CA	\$26.10
Cucamonga Henderson	NV	\$26.07
Carson	CA	\$26.06
Palm Desert	CA	\$26.02
Las Vegas	NV	\$25.98
Phoenix	AZ	\$25.67
Santa Fe	NM	\$25.38
Santa Fe		
Springs	CA	\$25.26
Temecula	CA	\$24.70
Reno	NV	\$24.25
Carson City	NV	\$23.98
Whittier	CA	\$23.94
Upland	CA	\$23.87
Vancouver	WA	\$23.87
Garden Grove	CA	\$23.69
Fountain Valley	CA	\$23.40
Salt Lake City	UT	\$23.30
Fort Worth	TX	\$23.18
Riverside	CA	\$22.93
Beaverton	OR	\$22.45
North Las	NM	\$22.16
Vegas Mesa	AZ	\$21.08
Colorado		
Springs	CO	\$21.08
Redlands	CA	\$21.06
San Bernardino	CA	\$20.83
Spokane	WA	\$20.59
Albuquerque	NM	\$19.15
Boise	ID	\$17.10
Colton	CA	\$14.51
Prescott	AZ	
Sparks	NV	
Gardnerville	OR	
Grants Pass	OR	
Eugene	OR	
Adelanto	CA	
Apple Valley	CA	
Artesia	CA	
Azusa	CA	
Baldwin Park	CA	
Banning	CA	
Barstow	CA	
Beaumont	CA	
Big Bear Lake	CA	
Blythe	CA	
Calimesa	CA	
Canyon Lake	CA	
Cathedral City	CA	
Chino	CA	
Coachella	CA	
Covina	CA	

Dana Point	CA	
Desert Hot	CA	
Springs		
Duarte	CA CA	
Eastvale Fontana	CA	
Fullerton	CA	
Glendora	CA	
Grand Terrace	CA	
Hemet	CA	
Hesperia	CA	
Highland	CA	
Indian Wells	CA	
Indio	CA	
Industry	CA	
Irwindale	CA	
Jurupa Valley	CA	
La Habra	CA	
La Mirada	CA	
La Palma	CA	
La Quinta	CA	
La Verne	CA	
Laguna Beach	CA	
Laguna Woods	CA	
Lake Elsinore	CA	
Loma Linda	CA	
Lomita	CA	
Menifee	CA	
Montclair	CA	
Moreno Valley	CA	
Needles	CA	
Norco	CA	
Palm Springs	CA	
Perris	CA	
Placentia	CA	
Rancho Mirage	CA	
Redondo Beach	CA	
Rialto	CA	
San Dimas	CA	
San Jacinto	CA	
Seal Beach	CA	
Stanton	CA	
Twentynine	CA	
Palms Victorville	CA	
Villa Park	CA	
Walnut	CA	
Westminster	CA	
Wildomar	CA	
Yorba Linda	CA	
Yucaipa	CA	
Yucca Valley	CA	
Bend	OR	
Lake Havasu	AZ	
City		
Tucson	AZ	

## **FBI Crime Index**

Ranking	Tier Boundary	Color
Top Tier (Highest Cost)	≥ 0.0360	
Second Tier	0.0275 - 0.0355	
Third Tier	0.0225 - 0.0274	
Fourth Tier	0.0171 - 0.0224	
Fifth Tier (Lowest Cost)	0.0067 - 0.0170	
No Data	N/A	

City	State	FBI Crime Index	Tier
Industry	CA	6.2289	
Irwindale	CA	0.1811	
Spokane	WA	0.0661	
Salt Lake City	UT	0.0637	
Santa Fe Springs	CA	0.0632	
San Francisco	CA	0.0618	
Portland	OR	0.0575	
San Bernardino	CA	0.0551	
Minneapolis	MN	0.0544	
Houston	TX	0.0539	
Barstow	CA	0.0522	
Seattle	WA	0.0508	
San Antonio	TX	0.0503	
Needles	CA	0.0303	
	CA	0.0490	
Culver City	-		
Palm Springs	CA	0.0457	
Denver	CO	0.0449	
Montclair	CA	0.0428	
Colorado Springs	CO	0.0425	
Tempe	AZ	0.0423	
El Segundo	CA	0.0423	
Dallas	TX	0.0418	
Austin	TX	0.0411	
Phoenix	AZ	0.0401	
Big Bear Lake	CA	0.0397	
Eugene	OR	0.0396	
Tucson	AZ	0.0396	
Hemet	CA	0.0374	
Vancouver	WA	0.0372	
Blythe	CA	0.0370	
Palm Desert	CA	0.0369	
Rancho Mirage	CA	0.0364	
Rialto	CA	0.0360	
Costa Mesa	CA	0.0355	
San Jacinto	CA	0.0353	
Grants Pass	OR	0.0352	
Cerritos	CA	0.0348	
Brea	CA	0.0345	
Riverside	CA	0.0344	
Pomona	CA	0.0337	
Calimesa	CA	0.0333	
Las Vegas	NV	0.0330	
Redlands	CA	0.0329	
Honolulu	HI	0.0327	
Boulder	CO	0.0325	
Desert Hot Springs	CA	0.0323	
Glendora	CA	0.0321	
Westminster	CA	0.0317	
Colton	CA	0.0315	
Fort Worth		0.0313	
	CA		
Los Angeles	CA	0.0312	
Lake Elsinore	CA	0.0310	

	, ,		
Moreno Valley	CA	0.0303	
Bellevue	WA	0.0296	
Long Beach	CA	0.0292	
North Las Vegas	NV	0.0290	
Perris	CA	0.0290	
San Jose	CA	0.0286	
Covina	CA	0.0283	
Tustin	CA	0.0281	
Buena Park	CA	0.0279	
Indian Wells	CA	0.0275	
Upland	CA	0.0274	
Chino	CA	0.0274	
Inglewood	CA	0.0274	
Sparks	NV	0.0271	
Norco	CA	0.0270	
Ontario	CA	0.0270	
San Dimas	CA	0.0268	
Carson	NV	0.0266	
Reno	NV	0.0266	
Anaheim	CA	0.0265	
Victorville	CA	0.0265	
La Quinta	CA	0.0262	
Indio	CA	0.0260	
Loma Linda	CA	0.0260	
Irving	CA	0.0259	
Garden Grove	CA	0.0255	
Jurupa Valley	CA	0.0255	
Fullerton	CA	0.0252	
Santa Ana	CA	0.0248	
West Covina	CA	0.0247	
Whittier	CA	0.0245	
Monrovia	CA	0.0242	
Temecula	CA	0.0242	
Seal Beach	CA	0.0239	
Chandler	AZ	0.0230	
Highland	+		
	CA	0.0228	
Redondo Beach	CA	0.0227	
Claremont	CA	0.0225	
Mesa	AZ	0.0225	
Adelanto	CA	0.0224	
Huntington Beach	CA	0.0224	
Newport Beach	CA	0.0223	
Hesperia	CA	0.0222	
Corona	CA	0.0221	
Rancho Cucamonga	CA	0.0221	
Beaverton	CA	0.0220	
Coachella	CA	0.0219	
Azusa	CA	0.0219	
Fountain Valley	CA	0.0218	
Grand Terrace	CA	0.0217	
Torrance	CA	0.0216	
Menifee	CA	0.0215	
Banning	CA	0.0212	
Artesia	CA	0.0212	

	1	1	
Scottsdale	AZ	0.0212	
La Verne	CA	0.0210	
Placentia	CA	0.0209	
Yucca Valley	CA	0.0207	
Bend	OR	0.0206	
Prescott	AZ	0.0205	
La Palma	CA	0.0205	
La Habra	CA	0.0202	
Beaumont	CA	0.0199	
Apple Valley	CA	0.0195	
Henderson	NV	0.0192	
Norwalk	CA	0.0191	
Boise	ID	0.0186	
Wildomar	CA	0.0184	
Fontana	CA	0.0178	
Diamond Bar	CA	0.0174	
Baldwin Park	CA	0.0171	
Orange	CA	0.0169	
Duarte	CA	0.0167	
Stanton	CA	0.0162	
La Mirada	CA	0.0162	
Laguna Beach	CA	0.0162	
Lomita	CA	0.0156	
Yucaipa	CA	0.0156	
Eastvale	CA	0.0155	
San Clemente	CA	0.0155	
Twentynine Palms	CA	0.0144	
Walnut	CA	0.0141	
Laguna Hills	CA	0.0140	
Irvine	CA	0.0137	
Lake Havasu City	AZ	0.0137	
Murrieta	CA	0.0137	
Cathedral City	CA	0.0135	
Dana Point	CA	0.0134	
Cypress	CA	0.0132	
Gilbert	AZ	0.0130	
Los Alamitos	CA	0.0118	
Chino Hills	CA	0.0117	
San Juan Capistrano	CA	0.0099	
Yorba Linda	CA	0.0098	
Laguna Niguel	CA	0.0098	
Mission Viejo	CA	0.0098	
Aliso Viejo	CA	0.0088	
Lake Forest	CA	0.0087	
Villa Park	CA	0.0082	
Laguna Woods	CA	0.0082	
Canyon Lake	CA	0.0078	
Rancho Santa		3.0070	
Margarita	CA	0.0067	
Carson City	NV		
Santa Fe	NM		
Gardnerville	NV		
Albuquerque	NM		
·	•	•	

We used the FBl's Uniform Crime Report data and calculated the Crime Index as equal to the total number of criminal incidents in a city (including both property crime and violent crime) divided by the city's population. 2019 FBI Uniform Crime Reports.

## **APPENDIX 8**

# **Median Home Value**

Ranking	Tier Boundary	Color
Top Tier (Highest Cost)	≥ \$690,000	
Second Tier	\$530,000 - \$689,999	
Third Tier	\$380,000 - \$529,999	
Fourth Tier	\$280,000 - \$379,999	
Fifth Tier (Lowest Cost)	<\$279,999	
No Data	N/A	

City	State	Median Home Value	Tier
Newport Beach	CA	\$1,976,400	
Laguna Beach	CA	\$1,874,400	
Villa Park	CA	\$1,238,800	
El Segundo	CA	\$1,180,000	
San Francisco	CA	\$1,152,300	
Redondo Beach	CA	\$974,200	
San Clemente	CA	\$931,400	
San Jose	CA	\$925,800	
Dana Point	CA	\$923,100	
Culver City	CA	\$920,900	
Bellevue	WA	\$887,700	
Laguna Niguel	CA	\$863,600	
Yorba Linda	CA	\$862,900	
Irvine	CA	\$861,700	
Costa Mesa	CA	\$807,000	
Walnut	CA	\$806,900	
Huntington Beach	CA	\$803,400	
Torrance	CA	\$796,800	
Fountain Valley	CA	\$777,200	
Los Alamitos	CA	\$772,300	
San Juan	CA	\$760,400	
Capistrano Laguna Hills	CA	\$744,800	
Boulder	CO	\$736,000	
Mission Viejo	CA	\$732,100	
Cerritos	CA	\$716,000	
Seattle	WA	\$713,600	
Honolulu	HI	\$702,300	
Monrovia	CA	\$694,700	
Tustin	CA	\$693,000	
Diamond Bar	CA	\$690,500	
Claremont	CA	\$688,600	
Brea	CA	\$687,700	
La Palma	CA	\$686,800	
Lake Forest	CA	\$682,700	
Orange	CA	\$680,300	
Rancho Santa	CA	\$679,500	
Margarita			
Los Angeles	CA	\$670,700	
Fullerton	CA	\$667,300	
Cypress	CA	\$665,100	
Aliso Viejo	CA	\$656,600	
Placentia	CA	\$653,400	
Chino Hills	CA	\$642,500	
Glendora	CA	\$637,500	
Westminster	CA	\$624,000	
Lomita	CA	\$618,700	
Buena Park	CA	\$608,800	
La Mirada	CA	\$606,200	
San Dimas	CA	\$604,600	
Anaheim	CA	\$602,400	
La Verne	CA	\$602,000	
Artesia	CA	\$600,000	
Whittier	CA	\$598,000	

Eastvale	CA	\$596,200	
Long Beach	CA	\$584,200	
Garden Grove	CA	\$580,300	
West Covina	CA	\$578,800	
La Habra	CA	\$577,900	
Norco	CA	\$559,100	
Inglewood	CA	\$555,000	
Covina	CA	\$549,500	
Upland	CA	\$547,100	
Rancho Mirage	CA	\$533,700	
Santa Ana	CA	\$525,900	
Duarte	CA	\$519,700	
Rancho Cucamonga	CA	\$515,600	
Carson	CA	\$494,800	
Scottsdale	AZ	\$493,200	
Corona	CA	\$491,000	
Canyon Lake	CA	\$479,500	
Chino	CA	\$476,800	
Temecula	CA	\$464,900	
Santa Fe Springs	CA	\$462,400	
Norwalk	CA	\$461,000	
Azusa	CA	\$438,700	
Portland	OR	\$438,500	
Baldwin Park	CA	\$436,800	
Murrieta	CA	\$435,700	
Stanton	CA	\$432,600	
Denver	CO	\$427,600	
Redlands	CA	\$424,900	
Pomona	CA		
Seal Beach	CA	\$420,600 \$417,700	
Bend	OR	\$417,700	
Ontario	CA	\$415,100	
		\$408,000	
La Quinta	CA	\$405,200	
Beaverton	OR	\$400,500	
Palm Springs	CA	\$398,100	
Big Bear Lake	CA	\$394,800	
Fontana	CA	\$393,200	
Jurupa Valley	CA	\$393,200	
Riverside	CA	\$389,500	
Montclair	CA	\$388,100	
Loma Linda	CA	\$381,300	
Wildomar	CA	\$378,100	
Lake Elsinore	CA	\$366,200	
Prescott	AZ	\$362,300	
Palm Desert	CA	\$361,200	
Reno	NV	\$361,100	
Austin	TX	\$358,000	
Grand Terrace	CA	\$355,400	
Menifee	CA	\$353,000	
Gilbert	AZ	\$348,000	
Salt Lake City	UT	\$346,100	
Yucaipa	CA	\$345,100	
Henderson	NV	\$341,100	
Beaumont	CA	\$338,700	
Highland	CA	\$338,500	

Moreno Valley	CA	\$335,700	
Rialto	CA	\$330,000	
Chandler	AZ	\$324,500	
Sparks	NV	\$324,000	
Gardnerville	NV	\$319,400	
Vancouver	WA	\$318,200	
Perris	CA	\$309,500	
Laguna Woods	CA	\$309,400	
Eugene	OR	\$304,500	
Cathedral City	CA	\$302,500	
Carson City	NV	\$299,900	
Colorado Springs	СО	\$294,500	
Colton	CA	\$292,300	
Santa Fe	NM	\$290,800	
Indio	CA	\$290,200	
Tempe	AZ	\$287,600	
Boise	ID	\$282,900	
Las Vegas	NV	\$279,700	
San Bernardino	CA	\$272,600	
Apple Valley	CA	\$270,400	
Minneapolis	MN	\$268,100	
Lake Havasu City	AZ	\$267,500	
San Jacinto	CA	\$266,500	
Grants Pass	OR	\$260,400	
North Las Vegas	NV	\$260,100	
Hesperia	CA	\$255,500	
Phoenix	AZ	\$250,800	
Calimesa	CA	\$249,300	
Mesa	AZ	\$245,500	
Banning	CA	\$242,000	
Coachella	CA	\$238,500	
Victorville	CA	\$235,700	
Desert Hot Springs	CA	1	
Adelanto	CA	\$218,000	
Hemet	CA	\$213,800	
	1	\$213,000	
Dallas	TX	\$208,700	
Spokane	WA	\$205,500	
Albuquerque	NM CA	\$204,100 \$106,500	
Irving	CA	\$196,500	
Yucca Valley	CA	\$193,500	
Fort Worth	TX	\$190,400	
Houston	TX	\$186,800	
Tucson	AZ	\$165,900	
San Antonio	TX	\$156,700	
Blythe	CA	\$156,100	
Twentynine Palms	CA	\$139,400	
Barstow	CA	\$130,100	
Indian Wells	CA		
Industry	CA		
Irwindale	CA		
Needles	CA		

# **Minimum Wage**

Ranking	Tier Boundary	Color
Top Tier (Highest Cost)	>\$15	
Second Tier	\$15	
Third Tier	\$12.50 - \$14.75	
Fourth Tier	\$9.75 - \$11.50	
Fifth Tier (Lowest Cost)	\$7.25	
No Data	N/A	

City	State	Minimum Wage	Tie
Seattle	WA	\$17.27	
San Francisco	CA	\$16.32	
San Jose	CA	\$16.20	
Los Angeles	CA	\$16.04	
Denver	CO	\$15.87	
Adelanto	CA	\$15	
Aliso Viejo	CA	\$15	
Anaheim	CA	\$15	
Apple Valley	CA	\$15	
Artesia	CA	\$15	
Azusa	CA	\$15	
Baldwin Park	CA	\$15	
Banning	CA	\$15	
Barstow	CA	\$15	
Beaumont	CA	\$15	
Big Bear Lake	CA	\$15	
Blythe	CA	\$15	
Brea	CA	\$15	
Buena Park	CA	\$15	
Calimesa	CA	\$15	
Canyon Lake	CA	\$15	
Carson	CA	\$15	
Cathedral City	CA	\$15	
Cerritos	CA	\$15	
Chino	CA	\$15	
Chino Hills	CA	\$15	
Claremont	CA	\$15	
Coachella	CA	\$15	
Colton	CA	\$15	
Corona	CA	\$15	
Costa Mesa	CA	\$15	
Covina	CA	\$15	
Culver City	CA	\$15	
Cypress	CA	\$15	
Dana Point	CA	\$15	
Desert Hot Springs	CA	\$15	
Diamond Bar	CA	\$15	
Duarte	CA	\$15	
Eastvale	CA	\$15	
El Segundo	CA	\$15	
Fontana	CA	\$15	
Fountain Valley	CA	\$15	
Fullerton	CA	\$15	
Garden Grove	CA	\$15	
Glendora	CA	\$15	
Grand Terrace	CA	\$15	
Hemet	CA	\$15	
Hesperia	CA	\$15	
Highland	CA	\$15	
Huntington Beach	CA	\$15	
Indian Wells	CA	\$15	
Indio	CA	\$15	

Industry	CA	\$15
Inglewood	CA	\$15
Irvine	CA	\$15
Irwindale	CA	\$15
Jurupa Valley	CA	\$15
La Habra	CA	\$15
La Mirada	CA	\$15
La Palma	CA	\$15
	CA	\$15 \$15
La Quinta	CA	
La Verne	CA	\$15
Laguna Beach	+ +	\$15
Laguna Hills	CA	\$15
Laguna Niguel	CA	\$15
Laguna Woods	CA	\$15
Lake Elsinore	CA	\$15
Lake Forest	CA	\$15
Loma Linda	CA	\$15
Lomita	CA	\$15
Long Beach	CA	\$15
Los Alamitos	CA	\$15
Menifee	CA	\$15
Mission Viejo	CA	\$15
Monrovia	CA	\$15
Montclair	CA	\$15
Moreno Valley	CA	\$15
Murrieta	CA	\$15
Needles	CA	\$15
Newport Beach	CA	\$15
Norco	CA	\$15
Norwalk	CA	\$15
Ontario	CA	\$15
Orange	CA	\$15
Palm Desert	CA	\$15
Palm Springs	CA	\$15
Perris	CA	\$15
Placentia	CA	\$15
Pomona	CA	\$15
Rancho Cucamonga	CA	\$15
Rancho Mirage	CA	\$15
Rancho Santa Margarita	CA	\$15
Redlands	CA	\$15
Redondo Beach	CA	\$15
Rialto	CA	\$15
Riverside	CA	\$15
San Bernardino	CA	\$15
San Clemente	CA	\$15
San Dimas	CA	\$15
San Jacinto	CA	\$15
San Juan Capistrano	CA	\$15
Santa Ana	CA	\$15
Santa Fe Springs	CA	\$15
Seal Beach	CA	\$15
Stanton	CA	\$15

Temecula	CA	\$15	
Torrance	CA	\$15	
Tustin	CA	\$15	
Twentynine Palms	CA	\$15	
Upland	CA	\$15	
Victorville	CA	\$15	
Villa Park	CA	\$15	
Walnut	CA	\$15	
West Covina	CA	\$15	
Westminster	CA	\$15	
Whittier	CA	\$15	
Wildomar	CA	\$15	
Yorba Linda	CA	\$15	
Yucaipa	CA	\$15	
Yucca Valley	CA	\$15	
Portland	OR	\$14.75	
Vancouver	WA	\$14.49	
Bellevue	WA	\$14.49	
Spokane	WA	\$14.49	
Bend	OR	\$13.50	
Minneapolis	MN	\$13.50	
Tucson	AZ	\$13.00	
Santa Fe	NM	\$12.95	
Phoenix	AZ	\$12.80	
Lake Havasu City	AZ	\$12.80	
Scottsdale	AZ	\$12.80	
Mesa	AZ	\$12.80	
Prescott	AZ	\$12.80	
Chandler	AZ	\$12.80	
Gilbert	AZ	\$12.80	
Tempe	AZ	\$12.80	
Colorado Springs	CO	\$12.56	
Boulder			
	CO	\$12.56	
Grants Pass	OR	\$12.50	
Eugene	OR	\$12.50	
Beaverton	OR	\$12.50	
Albuquerque	NM	\$11.50	
Carson City	NV	\$10.50	
Henderson	NV	\$10.50	
Sparks	NV	\$10.50	
North Las Vegas	NV	\$10.50	
Gardnerville	NV	\$10.50	
Honolulu	HI	\$10.10	
Las Vegas	NV	\$9.75	
Reno	NV	\$9.75	
Austin	TX	\$7.25	
Dallas	TX	\$7.25	
Houston	TX	\$7.25	
Salt Lake City	UT	\$7.25	
San Antonio	TX	\$7.25	
Boise	ID	\$7.25	
Fort Worth	TX	\$7.25	
Irving	TX	\$7.25	

Minimum wage is often established by state law, but some cities have raised the minimum wage above that amount. As with Sales Tax, this information was generally available on a city's website. As of September 2022.