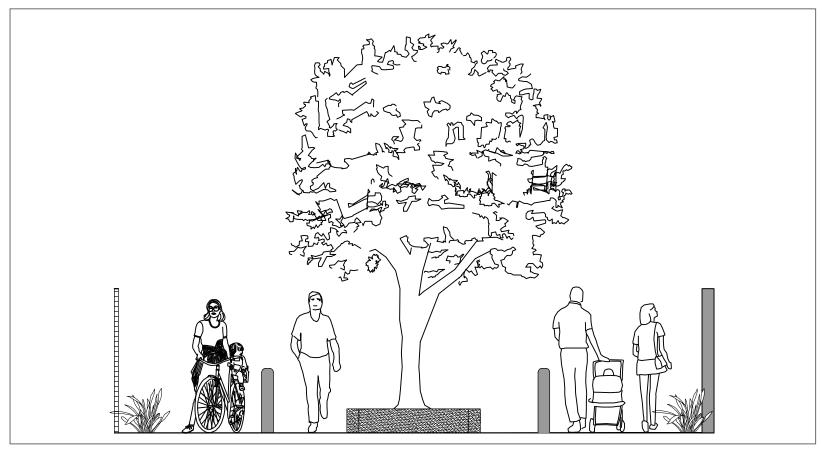
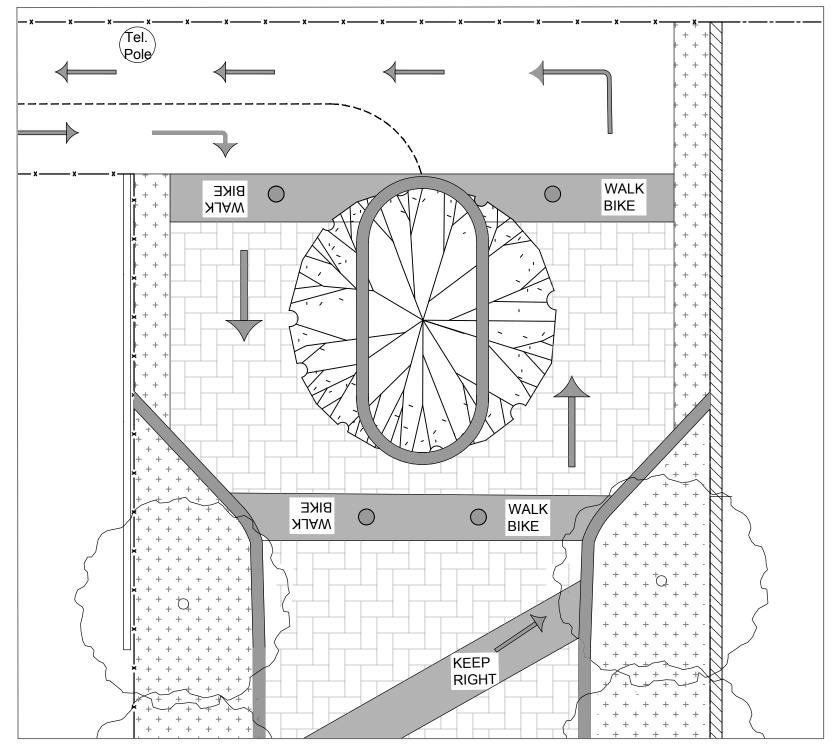


JACKSON ENTRANCE & FICUS @ SIDEWALK:/ENLARGED PLAN SCALE: ¹/₄"=1'-0"



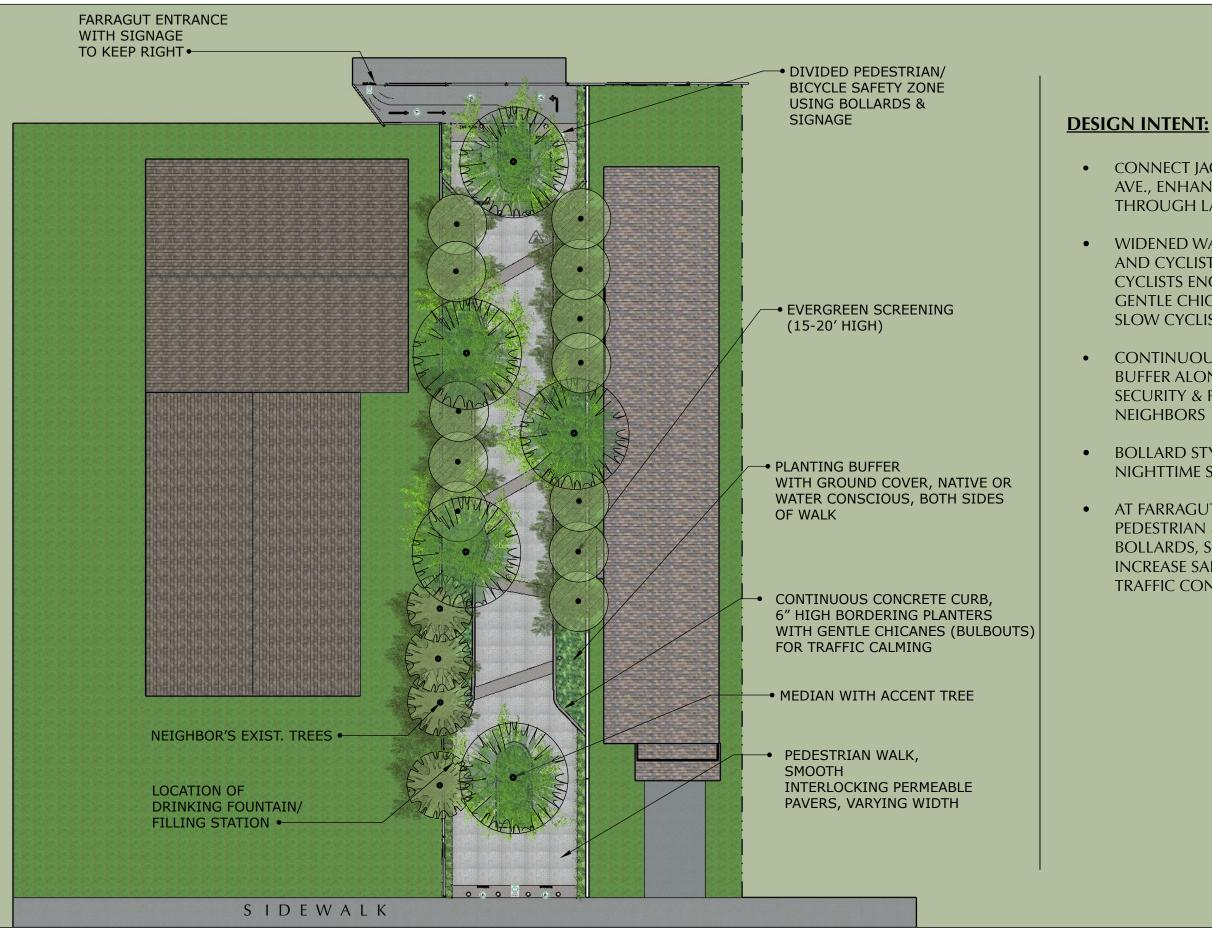


 $\frac{\text{FARRAGUT END/SECTION ELEVATION}}{\text{SCALE: }\frac{1}{4}\text{"=1'-0"}}$



 $\frac{\text{FARRAGUT END/ENLARGED PLAN}}{\text{SCALE: }\frac{1}{4}\text{"=1'-0"}}$





JACKSON AVENUE -



 CONNECT JACKSON AVE. TO FARRAGUT AVE., ENHANCING USER EXPERIENCE THROUGH LANDSCAPE & LIGHTING

WIDENED WALKWAY FOR PEDESTRIANS AND CYCLISTS TO SHARE SAFELY. CYCLISTS ENCOURAGED TO WALK BIKES. **GENTLE CHICANES (BULB-OUTS) TO** SLOW CYCLIST TRAFFIC

CONTINUOUS EVERGREEN SCREENING **BUFFER ALONG PROPERTY LINES FOR** SECURITY & PRIVACY FOR ADJACENT NEIGHBORS

BOLLARD STYLE PATH LIGHTING FOR NIGHTTIME SECURITY

• AT FARRAGUT END - DIVIDED ONE-WAY PEDESTRIAN & CYCLIST ZONE WITH BOLLARDS, SIGNAGE & MIRRORS TO **INCREASE SAFETY & MITIGATE POTENTIAL** TRAFFIC CONFLICT

FARRAGUT CONNECTOR:




FARRAGUT CONNECTOR: JACKSON AVE. ENTRY



FARRAGUT CONNECTOR: BULBOUT & PAVING PATTERN



FARRAGUT CONNECTOR: PERSPECTIVE



FARRAGUT CONNECTOR: FARRAGUT ENTRY



FARRAGUT CONNECTOR: FARRAGUT ENTRY/ DIVIDED ONE WAY TRAFFIC

PRELIMINARY TREES & SCREENING CONSIDERATIONS:

(per Culver City's Urban Forest Master Plan, based on availability & size



Rhamnus alaternus 'John Edwards' Italian Buckthorn



Geijera parviflora Australian Willow



Lophostemon confertus Brisbane Box

LOW WATER GROUND COVER:



Lomandra longifolia 'Breeze' Dwarf Mat Rush



Arctostaphylos 'Pacific Mist', sp.



Westringia fruticosa 'Mundi' Mundi Westringia